

EUTF Monitoring and Learning System HoA – Annexes

S1 2021 REPORT

COVERING UNTIL 30 JUNE 2021

Altai Consulting for the European Union – December 2021





© European Union

December 2021

Unless specified otherwise, all pictures in this report are credited to Altai Consulting

Cover photo: Sudanese women receiving support to develop their agricultural work skills through the Resilience East Darfur AICS project, also known as SDN13 and implemented by AI Twaki and GOAL, in AI-Fashaga, Gedaref State, Sudan.

© Cinzia Canneri (@aicskhartoum, @SDN13programEUfunded)

ALTAI CONSULTING

Altai Consulting provides strategy consulting and research services to private companies, governments and public institutions in developing countries.

Altai teams operate in more than 50 countries in Africa, the Middle East and Central Asia. Since its inception 18 years ago, Altai Consulting has developed a strong focus on governance and civil society related research and program evaluations.

Contact Details:

Justine Rubira (Director): jrubira@altaiconsulting.com
Eric Davin (Altai Partner): edavin@altaiconsulting.com

www.altaiconsulting.com

CONTENTS

ANN	NEXES	4
	List of projects in the report	
	New projects in S1 2021 report	
	Completed programmes in S1 2021 report	
1.4.	List of indicators	31
1.5.	Changes and corrections	32
1.6.	One pager per indicator	38
1.7.	Abbreviations	74

ANNEXES

1.1. LIST OF PROJECTS IN THE REPORT¹

Programme Name	EUTF ID	Project Name	Lead IP	EUTF Budget
Regional				
Better Migration Management Programme (BMM)	T05-EUTF-HoA- REG-09-01	Better Migration Management Programme – GIZ (BMM GIZ)	GIZ	€40,000,000 (completed)
	T05-EUTF-HOA- REG-09-01	Better Migration Management Programme Phase II – GIZ (BMM II GIZ)	GIZ	€30,000,000
Research and Evidence Facility (SOAS)	T05-EUTF-HOA- REG-10-01	Research and Evidence Facility (REF)	SOAS	€5,465,424
Towards Free Movement of Persons and Transhumance (Free Movement)	T05-EUTF-HOA- REG-19-02	Free Movement of persons and Transhumance in the IGAD Region - Improving Opportunities for Regular Labour Mobility (Free Movement ILO)	ILO	€6,000,000
	T05-EUTF-HOA- REG-19-01	Towards Free Movement of Persons and Transhumance in the IGAD Region - Direct Grant to IGAD (Free Movement IGAD)	IGAD	€3,600,000
Strengthening the ability of IGAD to promote resilience (Strengthening Resilience)	T05-EUTF-HOA- REG-20-02	Strengthening the ability of IGAD to promote resilience in the Horn of Africa - Direct Grant to IGAD (Strengthening Resilience IGAD)	IGAD	€1,400,000 (completed)
	T05-EUTF-HOA- REG-20-01	Strengthening the ability of IGAD to promote resilience in the Horn of Africa - Delegation agreement to GIZ (Strengthening Resilience GIZ)	GIZ	€2,100,000
EU-IOM Joint Initiative	T05-EUTF-HOA- REG-25-01	EU-IOM Joint Initiative for Migrant Protection and Reintegration in the Horn of Africa (previously called Regional Reintegration Facility) (EU-IOM JI)	IOM	€43,000,000
Collaboration in Cross-Border Areas of the Horn of Africa (Cross- Border)	T05-EUTF-HOA- REG-26-01	Regional Approaches for Sustainable Conflict Management and Integration (Cross-Border PACT RASMI)	PACT	€2,850,000 (completed)
20.00.,	T05-EUTF-HOA- REG-26-02	Building Opportunities for Resilience in the Horn of Africa (Cross-Border BORESHA DRC)	DRC	€13,300,000 (completed)
	T05-EUTF-HOA- REG-26-03	Collaboration in Cross-Border Areas: Cluster I- Lot 1 (Cross-Border PACT SEEK)	PACT	€2,992,500 (completed)
	T05-EUTF-HOA- REG-26-04	Collaboration in cross-border areas of the horn of Africa region: the Southwest Ethiopia-Northwest Kenya border (Cross-Border VSFG)	VSFG	€12,000,000
	T05-EUTF-HOA- REG-26-05	Support for effective cooperation and coordination of cross-border initiatives in Southwest Ethiopia, Northwest Kenya, Marsabit-Borana & Dawa, and Kenya-Somalia-Ethiopia (Cross-Border UNDP SECCCI)	UNDP	€7,706,082 (completed)
	T05-EUTF-HOA- REG-26-06	Cross-border cooperation between Ethiopia and Kenya for conflict prevention and peacebuilding in Marsabit-Moyale cluster (Cross-Border UNDP Peace)	UNDP	€3,500,000
	T05-EUTF-HOA- REG-26-07	Cross Border Collaboration Programme in Western Ethiopia And Eastern Sudan (Cross- Border GIZ)	GIZ	€20,000,000
	T05-EUTF-HOA- REG-26-08	Regional Approaches for Sustainable conflict Management and Integration – Phase II (Cross-Border PACT RASMI II)	PACT	€1,000,000 (new in S1 2021)
	T05-EUTF-HOA- REG-26-09	Building opportunities for resilience in the Horn of Africa – Phase II (Cross-Border BORESHA II DRC)	DRC	€3,000,000 (new in S1 2021)
	T05-EUTF-HOA- REG-26-10	Selam, Ekisil – Phase II (Cross-Border PACT SEEK II)	PACT	€3,137,520 (new in S1 2021)
Monitoring and Learning System for the EUTF Horn of Africa	T05-EUTF-HOA- REG-28-01	Monitoring and Learning System for the EUTF Horn of Africa (EUTF MLS)	Altai	€3,897,550
IGAD Promoting Peace and Stability in the Horn of Africa (IPPSHAR)	T05-EUTF-HOA- REG-36-02	IGAD Promoting Peace and Stability in the Horn of Africa Region (IPPSHAR ADA)	ADA	€35,000,000
	T05-EUTF-H0A- REG-36-01	Supporting the IGAD Secretariat in the area of Peace and Security (IPPSHAR IGAD)	IGAD	€5,000,000 (completed)

-

¹ Projects that are included in MLS reporting for the first time in the S1 2021 report are stylised in bold font. Completed projects are stylised in italic grey font.

	T05-EUTF-HOA- REG-36-03	Supporting the IGAD Secretariat in the area of Peace & Security – Phase II (IPPSHAR II IGAD)	IGAD	€2,752,000 (new in S1 2021)
Disrupting criminal trafficking and smuggling networks through increased anti-money laundering and financial investigation capacity in the Greater Horn of Africa (Disrupting CN CIVIPOL)	T05-EUTF-HOA- REG-62-01	Disrupting criminal trafficking and smuggling networks through increased anti-money laundering and financial investigation capacity in the greater Horn of Africa (DISRUPTING CN CIVIPOL)	CIVIPOL	€4,900,000 (new in S1 2021)
CRRF: Inclusive Urban Development and Mobility	T05-EUTF-HOA- REG-67-01	CRRF Urban Development IRC	IRC	€3,800,000 (new in S1 2021)
•	T05-EUTF-HOA- REG-67-02	Technical assistance to Koboko Municipality (CRRF Urban Development ACAV)	ACAV	€1,000,042
	T05-EUTF-HOA- REG- 67-03	CRRF Inclusive Urban Development and Mobility: Regional Networks and Dialogue (CRRF Urban Development Cities Alliance)	Cities Alliance	€600,000 (new in S1 2021)
	T05-EUTF-HOA- REG- 67-04	CRRF: Inclusive Urban Development and Mobility in the Municipality of Koboko (CRRF Urban Development Koboko)	Koboko Municipal Council	€2,799,957 (new in S1 2021)
Soutien aux réfugiés Sud- Soudanais et aux communautés hôtes en RDC	T05-EUTF-HOA- REG-71-01	Soutien aux réfugiés Sud-Soudanais et aux communautés hôtes en RDC	UNHCR	€3,000,000
CRRF: Displacement responses through regional cooperation and technical	T05-EUTF-HOA- REG-79-01	Strengthening Resilience through enhanced Local Disaster Risk Management Capacities (CRRF DIRECT Oxfam)	Oxfam	€1,500,000 (new in S1 2021)
exchange (CRRF DIRECT)	T05-EUTF-HOA- REG-79-02	Strengthening Emergency Preparedness and Inclusive Natural Resources Management in Refugee Hosting Districts (CRRF DIRECT CARE)	CARE Denmark	€1,500,000 (new in S1 2021)
	T05-EUTF-HOA- REG-79-04	Protection, health and livelihood for refugees in Burundi (CRRF DIRECT IRC)	IRC	€2,000,000 (new in S1 2021)
	T05-EUTF-HOA- REG-79-06	Sécurité et bien-être accrus des réfugiés du camp de Mahama et de leur communauté d'accueil, complémentarité socio-économique renforcée entre ces groupes (CRRF DIRECT Maison Shalom)		€1,000,000 (new in S1 2021)
	T05-EUTF-HOA- REG-79-07	CRRF DIRECT - Displacement responses through regional cooperation and technical exchange (CRRF DIRECT DRC)	DRC	€800,000 (new in S1 2021)
Enhancing protection, lifesaving assistance and sustainable solutions for evacuees from Libya through the Emergency Transit Mechanism (ETM) in Rwanda	T05-EUTF-HOA- REG-81-01	Enhancing protection, lifesaving assistance and sustainable solutions for evacuees from Libya through the Emergency Transit Mechanism (ETM) in Rwanda	UNHCR	€12,500,000
Erasmus+ in West Africa and the Horn of Africa	T05-EUTF-REG- REG-05	Erasmus+ in West Africa and the Horn of Africa (Erasmus+)		€4,000,000
Ethiopia				
Resilience Building and Creation of Economic Opportunities in Ethiopia (RESET II)		Integrated multi-sector approach to improve the resilience of vulnerable communities in Wag Himra Zone, Amhara region, Ethiopia (RESET II ACF)	ACF	€6,000,000 (completed)
	T05-EUTF-HOA- ET-01-02	Resilient Economy and Livelihoods - REAL (RESET II REAL iDE)	iDE UK	€4,949,244 (completed)
	T05-EUTF-HOA- ET-01-03	Building resilience and creation of economic opportunities in Liben cluster under RESET II (RESET II Cordaid)	Cordaid	€4,252,073 (completed)
	T05-EUTF-HOA- ET-01-04	Promoting Resilient Livelihoods in Borana (RESET II CARE)	CARE	€5,940,000 (completed)
	T05-EUTF-HOA- ET-01-05	Increasing Resilience and Economic Opportunities in Drought Prone Areas of Bale Zone (RESET II DCA)	DCA	€5,500,000 (completed)
	T05-EUTF-HOA- ET-01-06	Resilience Building for Sustainable Livelihoods & Transformation in South Omo cluster (RESET II Vita)	Vita	€4,230,000 (completed)
	T05-EUTF-HOA- ET-01-07	Improving Livelihoods and Building Resilience in Afar Regional Sate (RESET II SC)	Save the Children	€7,000,000 (completed)
	T05-EUTF-HOA- ET-01-08	Resilience Building and Creation of Economic Opportunities in Ethiopia (RESET II Oxfam)	Oxfam	€5,580,000 (completed)
	T05-EUTF-HOA- ET-01-09	RESET II - Innovation in water development Borena Zone Oromia Regional State (RESET II Water)	CARE	€1,362,000 (completed)
Otanasias I. J. M. M. M.	T05-EUTF-HOA- ET-01-11	Resilience building and creation of economic opportunities in Ethiopia (RESET II): Crisis Modifier Fund (RESET II Crisis Modifier Fund)	IRC	€2,300,000 (completed)
Stemming Irregular Migration in Northern & Central Ethiopia (SINCE)	T05-EUTF-HOA- ET-02-01	Stemming Irregular Migration in Northern & Central Ethiopia (SINCE)	Embassy of Italy in Addis Ababa	€19,845,000 (completed)

Regional Development and Protection Program (RDPP)	T05-EUTF-HOA- ET-15-01	Regional Development and Protection Programme in Ethiopia-Shire Area (RDPP ET IRC)	IRC	€8,500,000 (completed)
	T05-EUTF-HOA- ET-15-02	Regional Development and Protection Programme in Ethiopia-Dollo Ado Area (RDPP ET NRC)	NRC	€8,000,000 (completed)
	T05-EUTF-HOA- ET-15-03	Regional Development and Protection Programme in Ethiopia - Jigjiga Area (RDPP ET SC)	Save the Children	€5,300,000 (completed)
	T05-EUTF-HOA- ET-15-04	Regional Development and Protection Programme in Ethiopia-Bahrale and Aysaita Areas (RDPP ET DCA)	DCA	€4,000,000 (completed)
	T05-EUTF-HOA- ET-15-05	Regional Development and Protection Programme in Ethiopia in Urban Areas of Addis Ababa and Shire (RDPP ET Plan)	Plan International	€3,500,000
Building Resilience to Impacts of El Niño through Integrated Complementary Actions to the EU Resilience Building Programme in	T05-EUTF-HOA- ET-24-01	Improving access to safely managed water supply in the Resilience Building program for Ethiopia (RESET II) Woredas (RESET Plus UNICEF)	UNICEF	€4,854,149
Ethiopia (RESET Plus)	T05-EUTF-HoA- ET-24-02	Family planning for resilience building amongst youth and women in drought-prone and chronically food insecure regions of Ethiopia (RESET Plus Amref)	Amref	€4,000,000
	T05-EUTF-HOA- ET-24-03	Youth empowerment for successful transitions to decent work in Amhara and Somali regions of Ethiopia (RESET Plus SC)	Save the Children	€5,000,000
	T05-EUTF-HOA- ET-24-04	RESET Plus Innovation Fund	ICCO (Cordaid)	€8,000,000 (new in S1 2021)
Stimulating economic opportunities and job creation for refugees and host communities in	T05-EUTF-HOA- ET-40-01	Capacity building and technical assistance to CRRF structure and Ethiopian government institutions (CRRF ET UNHCR)	UNHCR	€4,200,000
Ethiopia in support of the Comprehensive Refugee Response Framework (CRRF) in Ethiopia	T05-EUTF-HOA- ET-40-02	Strengthened Socio-Economic Development and Better Employment Opportunities for Refugees and Host Communities in the Jigjiga Area (CRRF ET Job Creation)	Mercy Corps	€10,000,000
LISEC	T05-EUTF-HOA- ET-42-01	Leather Initiative for Sustainable Employment in Ethiopia (LISEC UNIDO)	UNIDO	€7,750,000 (new in S1 2021)
	T05-EUTF-HOA- ET-42-03	Strengthening social cohesion by supporting local economies and social development initiatives especially for women and youth and enhancing industrial and labour relations in the Modjo Leather City (LISEC Job Creation)	PIN	€5,750,000 (new in S1 2021)
Sustainable Reintegration Support to Ethiopian Returnees from Europe	T05-EUTF-HOA- ET-52-01	Sustainable Reintegration Support to Ethiopian returnees from Europe (Sustainable Reinteg. ARRA)	ARRA	€15,000,000
Shire Alliance	T05-EUTF-HOA- ET-51-01	Shire Alliance: Energy access for host communities and refugees in Ethiopia (<i>Alianza Shire</i>)	AECID	€3,050,000
Strengthening decentralized DRR in Ethiopia	T05-EUTF-HOA- ET-72-01	Strengthening decentralized disaster risk reduction management in Ethiopia - Stimulating economic development and job opportunities in Oromia and Southern Nations, Nationalities and People (SNNP) Regions of Ethiopia (EnJOY)	Caritas	€8,700,000
	T05-EUTF-HOA- ET-72-03	Strengthening decentralized disaster risk reduction management in Oromia Regional State (Ethiopia)	ODRMC	€6,755,000
	T05-EUTF-HOA- ET-72-04	Strengthening decentralized disaster risk reduction management in Amhara Regional State (Ethiopia)	DPFSPCO	€4,825,000
	T05-EUTF-HOA- ET-72-05	Strengthening decentralized disaster risk reduction management in Ethiopia – Support to NDRMC	NDRMC	€9,520,000
Somalia				
Enhancing Somalia's responsiveness to the management and reintegration of	T05-EUTF-HOA- SO-03-02	Facilitating Sustainable Return Through Laying Foundations for Somalia in the Horn of Africa (RE-INTEG IOM)	IOM	€5,000,000 (completed)
mixed migration flows (RE-INTEG)	T05-EUTF-HOA- S0-03-03	Enhancing Somalia's responsiveness to the management and reintegration of mixed migration flows (RE-INTEG UNHCR)	UNHCR	€5,000,000 (completed)
	T05-EUTF-HOA- SO-03-04	Durable Solutions for IDPs and Returnees in Somalia (RE-INTEG CARE)	CARE NL	€9,000,000 (completed)
	T05-EUTF-HOA-	'Wadajir' - Enhancing durable solutions for and	World Vision	€4,000,000

	T05-EUTF-HOA- SO-03-06	Innovative durable solutions for IDPs and returnees in Mogadishu through enhanced governance, employment and access to basic and protective services (RE-INTEG UN-Habitat)	UN-Habitat	€12,000,000
	T05-EUTF-HOA- SO-03-07	Enhancing Integration of Displacement Affected Communities in Somalia (RE-INTEG CW)	CW	€4,000,000 (completed)
	T05-EUTF-HOA- SO-03-08	Durable Solutions and Reintegration Support to Displacement affected communities in Jubbaland state of Somalia (RE-INTEG NRC)	NRC	€4,000,000 (completed)
	T05-EUTF-HOA- SO-03-09	Supporting the development and implementation of policies for the return, reintegration and protection of IDPs and refugees (RE-INTEG IDLO)	IDLO	€2,967,280
	T05-EUTF-HOA- S0-03-10	Amplifying Durable Solutions in Somalia (ADSS) With Africa's Voices Foundation	AVF	€150,000 (completed)
	T05-EUTF-HOA- S0-03-11	UN Multi-Partner Trust Fund: Support to the Justice, Corrections, Security Local Governance Programmes (SRoL UNMPTF (JJP infrast.))	UNOPS	€1,000,000 (completed)
	T05-EUTF-HOA- SO-03-13	Enhancing integration of displacement-affected communities in Somalia - Baidoa (RE-INTEG CW 2)	CW	€1,000,000 (completed)
Building Resilience in Northern Somalia (RESTORE)	T05-EUTF-HOA- S0-23-01	RESTORE - Building Resilience in Northern Somalia (RESTORE NRC)	NRC	€4,000,000 (completed)
Enhancing security and the rule of law in Somalia (Security and RoL)	T05-EUTF-HOA- SO-46-01	Enhancing security & rule of law (Security & RoL Sahan)	Sahan Foundation	€2,699,370
	T05-EUTF-H0A- S0-46-02	Enhancing security and rule of law – UNOPS (Security & RoL UNOPS)	UNOPS	€17,000,000 (completed)
	T05-EUTF-HOA- S0-46-03	UN Multi-Partner Trust Fund: Support to The Justice, Corrections, Security Local Governance Programmes (SRoL UNMPTF (JJP))	UNDP	€7,000,000 (completed)
	T05-EUTF-HOA- SO-46-05	UN Multi-Partner Trust Fund: Support to The Justice, Corrections, Security Local Governance Programmes (SRoL UNMPTF (SSGP))	UNDP	€4,300,000 (completed)
RESTORE 2 Building Resilience in Northern Somalia	T05-EUTF-HOA- SO-47-02	From surviving to thriving -Strengthening resilience of vulnerable households and communities in Northern Somalia - World Vision Germany (RESTORE 2 WV)	WV	€4,000,000
	T05-EUTF-HOA- SO-47-01	RESTORE 2 Building Resilience – DFN (RESTORE 2 DFN)	DFN	€3,968,707
Inclusive Local Economic Development (ILED)	T05-EUTF-H0A- S0-57-01	Somalia Stability Fund II (SSF II)	DFID	€2,000,000 (completed)
	T05-EUTF-HOA- SO-57-07	UN Multi-Partner Trust Fund: Support to The Justice, Corrections, Security Local Governance Programmes - JPLG III (SRoL UNMPTF (JPLG III))	UNDP	€2,000,000
	T05-EUTF-HOA- SO-57-02	Stabilisation and Peace Dividends (Stabilis. & peace div. NISF)	NISF	€12,000,000
Somalia State and Resilience Building Contract and support to debt relief	T05-EUTF-HOA- SO-59-02	Financing Agreement State and Resilience Building Contract - Budget Support	Somalia	€99,400,000
Sudan			1	
Regional Development and Protection Programme in Sudan: Enhancing alternatives to first and secondary movement from Sudan	T05-EUTF-HOA- SD-11-01	Support Migrants and Host Communities in improving Access to Safe Water and Sanitation - Eastern Sudan (RDPP SD AICS)	AICS	€1,000,000
(RDPP Sudan)	T05-EUTF-HOA- SD-11-02	RDPP in Sudan: Employment and entrepreneurship development for migrant youth, refugees, asylum seeker and host communities in Khartoum State (RDPP SD UNIDO)		€3,000,000
	T05-EUTF-HOA- SD-11-03	RDPP in Sudan: Vocational training for refugees and host communities in Eastern Sudan (RDPP SD GIZ)	GIZ	€2,000,000 (completed)
	T05-EUTF-HOA- SD-11-04	RDPP in Sudan: Strengthening Protection Services for Refugees and Asylum Seekers in Sudan (RDPP SD UNHCR)	UNHCR	€3,000,000 (completed)
	T05-EUTF-HOA- SD-11-05	RDPP in Sudan: RDPP SD Landell Mills	Landell Mills	€1,496,800
	T05-EUTF-HOA- SD-11-06	RDPP in Sudan: RDPP SD RVO	RVO	€3,000,000 (new in S1 2021)
Strengthening Resilience for IDPs, Returnees and Host	T05-EUTF-HOA- SD-12-01	Strengthening Resilience for IDPs, Returnees and Host Communities in Kulbus and Jebel Moon West Darfur (Resilience Darfur SD CW)	CW	€2,220,800 (completed)

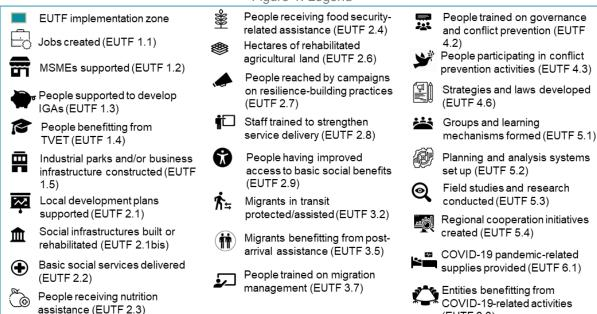
Communities in West Darfur (Resilience Darfur)	T05-EUTF-HOA- SD-12-02	Strengthening Resilience for IDPs, Returnees and Host Communities in Al Geneina, Beida Sirba, Kerenik – West Darfur (Resilience Darfur SD IMC)	IMC	€4,719,200
Strengthening resilience for refugees, IDPs and host communities in Eastern Sudan (Resilience East SD)	T05-EUTF-HOA- SD-13-01	Strengthening Resilience for Refugees, IDPs and Host Communities in Eastern Sudan (Resilience East SD AICS)	AICS	€11,900,000
Greater Stability in Eastern Sudan through better and more informed decision-making in food security	T05-EUTF-HOA- SD-14-01	Greater Stability in Eastern Sudan through better and more informed decision-making in food security FAO (Greater Stability East SD FAO)	FAO	€6,000,000
Mitigate the effect of El Niño for the host and IDP population in Red Sea, White Nile and North	T05-EUTF-HOA- SD-22-01	Mitigate the effect of El Niño for host and IDP Population in Red Sea State to prevent more migration movement (El Niño SD WHH)	WHH	€2,000,000 (completed)
Darfur, Sudan (El Niño SD)	T05-EUTF-HOA- SD-22-02	Mitigate the effect of El Niño in White Nile State (El Niño SD ADRA)	ADRA	€3,000,000
	T05-EUTF-HOA- SD-22-03	Mitigate the effect of El Niño in North Darfur State (El Niño SD COOPI)	COOPI	€2,830,000
Education Quality Improvement Programme in Sudan (EQUIP)	T05-EUTF-HOA- SD-31-01	EQUIP Capacity building and coordination (EQUIP SOFRECO)	SOFRECO	€3,600,000 (completed)
Trogramme in Sudan (EQOII)	T05-EUTF-HOA- SD-31-02	Education quality improvement programme through in-service teacher education programme (EQUIP BC)	BC	€4,000,000
	T05-EUTF-HOA- SD-31-03	Education Quality Improvement Programme through Improving Learning Environment and Retention (EQUIP UNICEF)	UNICEF	€6,800,000
	T05-EUTF-HOA- SD-31-04	EQUIP Quality learning environment for access and retention (EQUIP SC)	SC	€3,200,000 (completed)
	T05-EUTF-HOA- SD-31-05	Education Quality Improvement Programme - Expertise France (EQUIP EF)	EF	€4,000,000 (completed)
Improving Nutrition and Reducing Stunting in Eastern Sudan through an Integrated Nutrition and Food Security Approach (Improving Nutrition)	T05-EUTF-HOA- SD-32-01	Improving Nutrition and Reducing Stunting in Eastern Sudan through an Integrated Nutrition and Food Security Approach (Improving Nutrition WFP)	WFP	€8,000,000
Livestock epidemio-surveillance project to support livelihoods of vulnerable rural smallholders and pastoralists (LESP SLSP IFAD)	T05-EUTF-HOA- SD-33-01	Livestock epidemio-surveillance project to support livelihoods of vulnerable rural smallholders and pastoralists (LESP SLSP IFAD)	IFAD	€8,750,000
Wadi El Ku (Phase 2)	T05-EUTF-HOA- SD-37-01	Wadi El Ku Catchment Management Project UNEP (Phase 2) (Wadi El Ku UNEP)	UNEP	€10,000,000
Technical Cooperation Facility for Sudan	T05-EUTF-HOA- SD-38-02	Supporting Health Financing Reforms to improve governance of National Health Insurance Fund and extend insurance coverage to poor and refugee populations (Health Financing Reform WHO)	WHO	€1,000,000 (completed)
	T05-EUTF-HOA- SD-38-07	Implementation of Sudan-Europe Creative Connections (Sudan-Europe Creative Connections)	Goethe Institut	€350,000
PROTECT – Protection of persons of concern	T05-EUTF-HOA- SD-43-02	PROTECT DRC	DRC	€3,000,000 (new in S1 2021)
Integrated Measures to promote rural-urban value addition and Employment (IMPROVE-East Sudan)	T05-EUTF-HOA- SD-44-01	Integrated Measures to promote rural-urban value addition and Employment (IMPROVE-East Sudan)	GIZ	€8,000,000 (new in S1 2021)
Fostering Smallholder Capacities and Access to Markets	T05-EUTF-HOA- SD-45-01	Fostering smallholder capacities and access to markets in food insecure areas of Darfur (Access to Markets Darfur WFP)	WFP	€8,000,000
S3M (Humanitarian Development Nexus)	T05-EUTF-HOA- SD-53-01	Humanitarian Development Nexus: Simple, Spatial, Survey Method (S3M) for Sudan (S3M UNICEF)	UNICEF	€1,000,000 (completed)
Youth, Employment, Skills (YES)	T05-EUTF-HOA- SD-54-01	Youth, Employment, Skills (YES)	GIZ	€14,885,000 (new in S1 2021)
Humanitarian development nexus - Building resilient	T05-EUTF-HOA- SD-63-02	BRICK CONCERN	CONCERN	€4,000,000 (new in S1
communities in West Kordofan		PDICK HNICES	UNICEE	2021)
	T05-EUTF-HOA-	BRICK UNICEF	UNICEF	€4,000,000 (new in S1
	SD-63-01			2021)
Humanitarian development peace nexus		HEALTHPRO GOAL	GOAL	2021) €4,905,000 (new in S1 2021)
•	SD-63-01 T05-EUTF-HOA-	HEALTHPRO GOAL EU support for a Social Protection System in Sudan	GOAL	€4,905,000 (new in S1

Humanitarian-Development Nexus: Strengthening preparedness and response of the health system addressing the COVID-19 Pandemic in Sudan	T05-EUTF-HOA- SD-91-01	Humanitarian-Development Nexus: Strengthening preparedness and response of the health system addressing the COVID- 19 Pandemic in Sudan	WHO	€20,050,000 (new in S1 2021)	
EU support for the Family Support Programme and for the consolidation of social protection in Sudan	T05-EUTF-HOA- SD-94-01	Administration Agreement concerning the Sudan Transition and Recovery Support (STARS) Multi-Donor Trust Fund (MDTF)	World Bank	€112,900,000 (as of September 2021) (new in S1 2021)	
Sudan Democratic Transition	T05-EUTF-HOA- SD-97-01	Sudan Democratic Transition HRO UN	OHCHR	€4,950,000 (new in S1 2021)	
South Sudan					
Health Pooled Fund 2 - South Sudan	T05-EUTF-HOA- SS-04-01	Health Pooled Fund 2 - South Sudan (HPF II UK Aid)	UK Aid	€20,000,000 (completed)	
Support to stabilisation through improved resource, economic and financial management in South Sudan	T05-EUTF-HOA- SS-05-01	Technical Assistance for Sub-National Capacity Building in Payroll and PFM: Extension and Bridging Phase (Eco. Stabil. Ecorys)	Ecorys	€715,429 (completed)	
IMPACT South Sudan	T05-EUTF-HOA- SS-06-01	IMPACT South Sudan (IMPACT MM)	Mott MacDonald	€31,715,258 (completed)	
Strengthening the livelihoods resilience of pastoral and agro- pastoral communities in South Sudan's cross border areas with Sudan, Ethiopia, Kenya and Udanda	T05-EUTF-HOA- SS-21-01	Strengthening the livelihoods resilience of pastoral and agro-pastoral communities in South Sudan's cross border areas with Sudan, Ethiopia, Kenya and Uganda (Cross-Border El Niño SS FAO)	FAO	€27,580,000 (completed)	
Education in Emergency Programme in Four Former States in South Sudan (Education in Emergency)	T05-EUTF-HOA- SS-48-01	Education in Emergency Programme in Four Former States in South Sudan (Northern Bahr El Ghazal (Nbeg), Western Bahr El Ghazal (Wbeg), Warrap And Eastern Equatoria). (Education in Emergency UNICEF)	UNICEF	€13,875,000	
	T05-EUTF-HOA- SS-48-02	Education in Emergency Programme in Four Former States in South Sudan (Northern Bahr El Ghazal (Nbeg), Western Bahr El Ghazal (Wbeg), Warrap And Eastern Equatoria) (Education in Emergency WFP)	WFP	€8,313,981	
South Sudan Rural Development: Strengthening Smallholders' Resilience (SORUDEV)	T05-EUTF-HOA- SS-49-01	South-Sudan Rural Development Strengthening Smallholders Resilience in Northern Bahr-El-Ghazal (SORUDEV FAO)	FAO	€ 2,000,000	
,	T05-EUTF-HOA- SS-49-02	Food Security and Resilience in Transitioning Environments (SORUDEV WV)	WV	€ 6,375,000	
	T05-EUTF-HOA- SS-49-03	Strengthening Smallholders' Resilience in Greater Upper Nile (SORUDEV IRC)	IRC	€ 6,375,000	
Technical Cooperation Facility for South Sudan 2018 – 2020	T05-EUTF-HOA- SS-50-02	Technical Cooperation Facility (TCF), Integrate Tomasz Iwanow (TCF SS EAC)	Tomasz Iwanow	€354,500 (completed)	
	T05-EUTF-HOA- SS-50-06	Technical Assistance to South Sudan's Ministry of East African Community Affairs (TCF EAC Ministry)	Tomasz Iwanow (Consultant)	€ 199,850	
Health Pooled Fund III - South Sudan	T05-EUTF-HOA- SS-74-01	Health Pooled Fund III - South Sudan (HPF III UK Aid)	UK Aid	20,625,000	
Gudan	T05-EUTF-HOA- SS-74-02	South Sudan Covid-19 Preparedness and Response (COVID Response WHO)	WHO	€ 1,000,000 (Completed)	
	T05-EUTF-HOA- SS-74-03	South Sudan Covid-19 - Supply and Management of Personal Protective Equipment (WFP-COVID Supplies WFP)	WFP	€ 2,000,000	
South Sudan Rural Development: feeder roads to strengthen the livelihoods and resilience of rural communities (Feeder Roads)	T05-EUTF-HOA- SS-84-02	Feeder roads construction to strengthen the livelihoods and resilience of rural communities: to improve the connectivity for vulnerabe communities (Feeder Road SS UNOPS)	UNOPS	€13,000,000 (new in S1 2021)	
	T05-EUTF-HOA- SS-84-03	Feeder roads construction to strengthen the livelihoods and resilience of rural communities: to improve food security of the target vulnerable populations (Feeder Road SS WFP)	WFP	€22,100,000 (new in S1 2021)	
South Sudan Women Empowerment	T05-EUTF-HOA- SS-85-05	South Sudan Women Empowerment (SS Women Empowerment Cordaid)	Cordaid	€900,000 (new in S1 2021)	
Jobs Creation and Trade Development for South Sudan	T05-EUTF-HOA- SS-93-01	Jobs Creation and Trade Development for South Sudan (SS Job Creation ITC)	ITC	€4,825,000 (new in S1 2021)	
Uganda					
Regional Development and Protection Programme (RDPP): Support Programme to the	T05-EUTF-HOA- UG-07-01	Support Programme to the Refugee Settlements and Host Communities in Northern Uganda (SPRS-NU Enabel)	Enabel	€4,900,000	
Refugee Settlements and Host Communities in Northern Uganda (SPRS-NU)	T05-EUTF-HOA- UG-07-02	Support Programme to the Refugee Settlements and Host Communities in Northern Uganda (SPRS-NU DRC)	DRC	€10,000,000 (completed)	
	T05-EUTF-HOA- UG-07-03	Support Programme to the Refugee Settlements and Host Communities in Norther n Uganda (SPRS-NU ADA)	ADA	€4,900,000 (completed)	

Strengthening Social Cohesion and Stability in Slum Populations (SSCoS)	T05-EUTF-HOA- UG-08-01	Strengthening Social Cohesion and Stability in Slum Populations (SSCoS IOM)	IOM	€4,300,000 (completed)
Response to increased demand on Government Service (RISE)	T05-EUTF-HOA- UG-39-01	Response to increased demand on government service and creation of economic opportunities in Uganda (RISE GIZ)	GIZ	€10,000,000
	T05-EUTF-HOA- UG-39-02	Response to Increased Demand on Government Service and creation of economic opportunities - Emergency Preparedness (RISE CARE)	CARE	€1,000,000 (completed)
	T05-EUTF-HOA- UG-39-03	Response to increased demand on Government service and creation of economic opportunities in Uganda (RISE ACF)	ACF	€9,000,000
Security, Protection and Economic Empowerment (SUPREME) In Uganda	T05-EUTF-HOA- UG-68-01	Strengthening, Protection and Economic Empowerment (SUPREME) in Uganda – Livelihood Component (SUPREME Livelihoods WV)	wv	€9,581,489 (new in S1 2021)
	T05-EUTF-HOA- UG-68-04	Supporting a Peaceful and Safe Environment in Northern Uganda (SPESE) (SUPREME Justice LWF)	LWF	€648,000 (new in S1 2021)
	T05-EUTF-HOA- UG-68-06	Strengthening Integrated Systems to Accelerate Access to Gender, Child and Youth Justice (SUPREME JLOS IRC)	IRC	€750,000 (new in S1 2021)
Response to Increased Environmental Degradation and Promotion of Alternative Energy Sources in Refugee Hosting Districts (RED)	T05-EUTF-HOA- UG-83-01	Response to Increased Environmental Degradation and Promotion of Alternative Energy Sources in Refugee Hosting Districts (RED Save the Children)	Save the Children	€5,100,000 (new in S1 2021)
Kenya				
Regional Development and Protection Programme in Kenya: Support to the Kalobeyei Development Programme (RDPP Kenya)	T05-EUTF-HOA- KE-17-01	Regional Development and Protection Programme in Kenya: Support to the Kalobeyei Development Programme (RDPP KE UNHCR)	UNHCR	€14,700,000 (completed)
Conflict prevention, peace and	T05-EUTF-HOA-	Strengthening Resilience to Violent Extremism	RUSI	€3,920,000
economic opportunities for the youth	KE-18-01 T05-EUTF-HOA-	II (Youth KE RUSI) Conflict Prevention, peace, and economic	GIZ	(completed) €2,920,000
(Youth Kenya)	KE-18-02	opportunities for the youth (Youth KE GIZ)		(completed)
	T05-EUTF-HOA- KE-18-03	Conflict Prevention, peace, and economic opportunities for the youth (Youth KE KRCS)	KRCS	€5,920,000 (completed)
	T05-EUTF-HOA- KE-18-04	Conflict prevention, peace and economic opportunities for the youth (Youth KE SAIDC)	SAIDC	€1,900,000
Kenya-EU partnership for the implementation of the national strategy to counter violent extremism in Kenya (NCTC-EU partnership)	T05-EUTF-HOA- KE-34-01	Kenya-EU partnership for the implementation of the national strategy to counter violent extremism in Kenya (NCTC-EU partnership)	NCTC	€5,300,000
CRRF: Enhancing self-reliance for refugees and host communities in Kenya	T05-EUTF-HOA- KE-69-01	Area-based Livelihoods Initiative Garissa: enhancing self-reliance for refugees and host communities in Garissa County (CRRF KE ABLI-G)	DRC	€5,000,000
	T05-EUTF-HOA- KE-69-02	CRRF KE Enhancing self-reliance for refugees and host communities (CRRF KE Self-Reliance)	FAO, UNHCR, UN- Habitat, WFP	€19,900,000
Djibouti				
Enhancing Youth's professional skills (Transform)	T05-EUTF-HoA- DJ-29-01	Projet TRANSFORM - Professionnaliser les jeunes et les professionnels de la filière transport-logistique-portuaire (Transform AFD)	AFD	€10,000,000
Solutions pérennes pour les populations hôtes, les réfugiés et les migrants les plus vulnérables à Djibouti	T05-EUTF-HoA- DJ-41-02	Solutions pérennes pour les populations hôtes, les réfugiés et les migrants les plus vulnérables au Djibouti (Solutions pérennes IOM)	IOM	€8,000,000
<i>- 2,120a</i> .	T05-EUTF-HoA- DJ-41-01	Solutions pérennes pour les populations hôtes, les réfugiés et les migrants les plus vulnérables au Djibouti (Solutions pérennes WFP)	WFP	€9,070,000
Appui aux réfugiés et communautés d'accueil à Djibouti (CRRF DJ UNHCR)	T05-EUTF-HoA- DJ-70-01	Autonomisation et épanouissement des réfugiés via l'éducation, l'accès aux services de protection sociale et les opportunités économiques (CRRF DJ UNHCR)	UNHCR	€5,500,000
Eritrea				
Road Rehabilitation (Phase I)	T05-EUTF-HOA- ER-66-01	Procurement Services for Rehabilitation of Main Arterial Roads between the Ethiopian Border and Massawa Port	UNOPS	€19,900,000

1.2. New projects in S1 2021 report

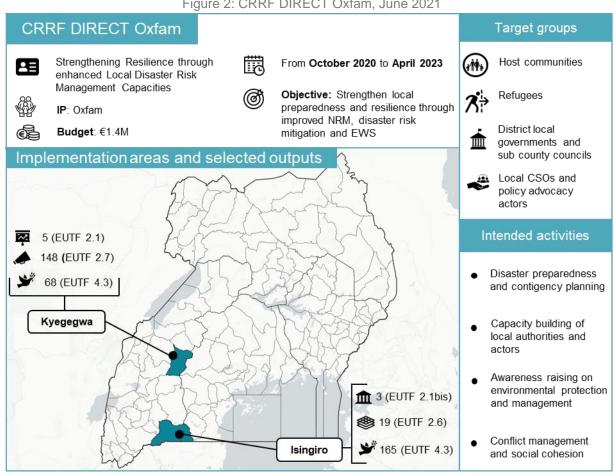
Figure 1: Legend



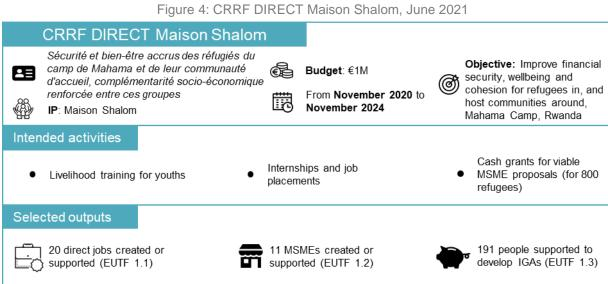
1.2.1 REGIONAL

Figure 2: CRRF DIRECT Oxfam, June 2021

(EUTF 6.3)



Cross-Border PACT RASMI II Target groups Regional Approaches for From February 2021 to - Conflict-prone 몜 Sustainable conflict Management February 2022 communities and Integration - Phase II IP: PACT At-risk youth Objective: Prevent local conflict and mitigate its Budget: €1M Community impact leaders Implementation areas and selected outputs County and national government authorities 16 (EUTF 4.2) Intended 271 (EUTF 4.3) activities Somali 1 (EUTF 5.4) Support to the implementation of resourcesharing agreements Organisation of women-led forums to fight against radicalisation (EUTF 4.2) 149 显 16 (EUTF 4.2) Immediate (EUTF 4.3) 1,055 Mandera response to 306 (EUTF 4.3) Gedo arising conflicts (EUTF 5.4) 1 1 (EUTF 5.4)



Cross-Border BORESHA II DRC Target groups From Mars 2021 to Building opportunities for resilience 8 Youth in the Horn of Africa - Phase II November 2021 Objective: Promote economic IP: DRC Women development and greater resilience in the border areas between Kenya, Budget: €3M Community Somalia and Ethiopia leaders Implementation areas and selected outputs County and national government authorities Intended 45 (EUTF 1.3) activities Somali 6,792 (EUTF 2.4) Construction and rehabilitation of key water sources Rehabilitation of degraded rangeland (EUTF 2.1 bis) 6 血 through cash for work (EUTF 2.4) 3,326 Mandera (EUTF 2.9) 5,595 1 2 (EUTF 2.1 bis) Gedo 32,010 (EUTF 2.7) TVET scolarships 1,008 (EUTF 2.9)

Figure 6: CRRF DIRECT DRC, June 2021





CRRF DIRECT - Displacement responses through regional cooperation and technical exchange



Budget: €800K

From May 2020 to May



Objective: Improve durable solutions programming and displacement policies for displacement affected communities in the Great Lakes region



IP: DRC

Intended activities

- Develop a joint research and
 learning agenda on displacement and solutions
- Capacity building of policymakers and practitioners

2022

Support policy dialogue and peer learning between Great Lakes Region states

Selected outputs



32 staff trained on governance, conflict prevention and human rights (EUTF 4.2)



1 regional cooperation initiative created, launched or supported (EUTF 5.4)

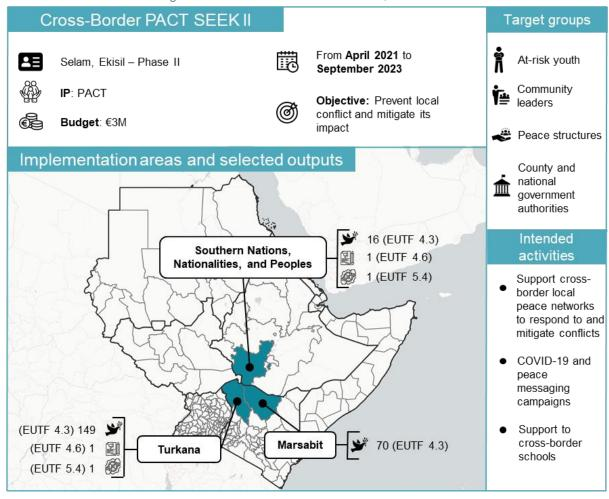


Figure 8: CRRF Urban Development Cities Alliance, June 2021





CRRF Inclusive Urban Development and Mobility: Regional Networks and Dialogue



From August 2020 to August 2023



Objective: Strengthen regional networks and dialogue processes to foster learning, knowledge exchange and partnerships



IP: Cities Alliance



Budget: €600K

Intended activities

- Capacity building of local authorities on urban planning and migration management
- Technical and financial support to secondary cities networks
- Peer learning events on urban policy development

Selected outputs



59 people trained on migration management (EUTF 3.7)



1 group or learning mechanism formed (EUTF 5.1)



1 regional cooperation initiative created (EUTF 5.4)

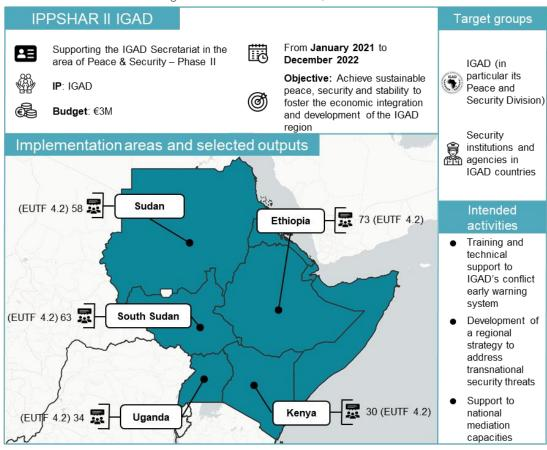
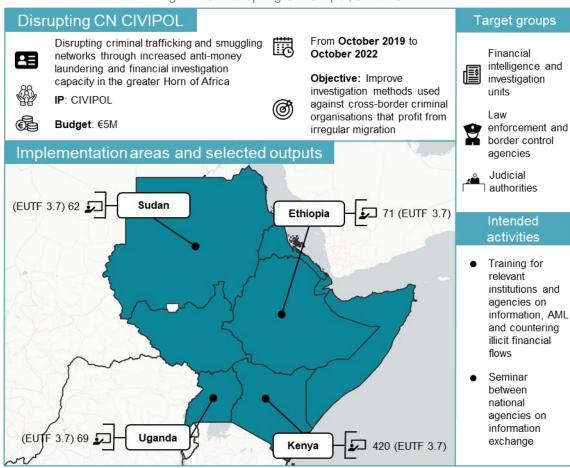


Figure 10: Disrupting CN Civipol, June 2021



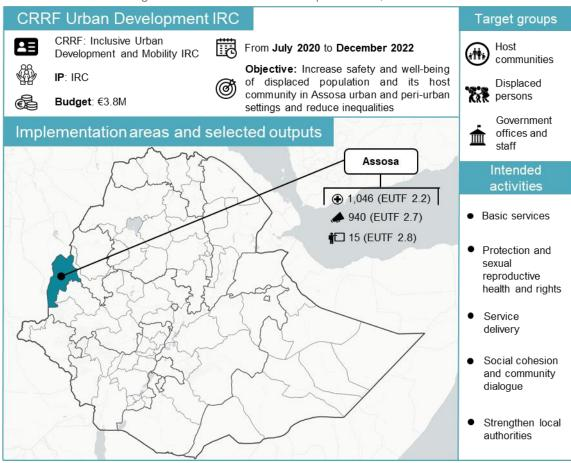
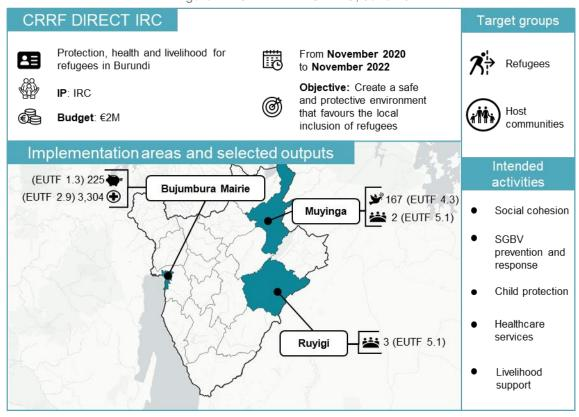


Figure 12: CRRF DIRECT IRC, June 2021



CRRF Urban Development Koboko Target groups From November 2020 to May CRRF: Inclusive Urban Development æ Host communities 2023 and Mobility in the Municipality of Koboko Objective: Increase the safety and Refugees wellbeing of refugees and host IP: Koboko Municipal Council communities in Koboko Municipality and to reduce the Political leaders and Budget: €2.8M inequality between them Koboko Municipal Council staff Implementation areas and selected outputs Community-based organisations Intended activities Koboko BTVET and skills training to vulnerable 100 (EUTF 1.3) youths 139 (EUTF 1.4) Basic service delivery 503 (EUTF 6.1) Capacity building of basic service providers and actors COVID-19 response Protection, peacebuilding and human rights promotion

Figure 14: CRRF DIRECT CARE, June 2021

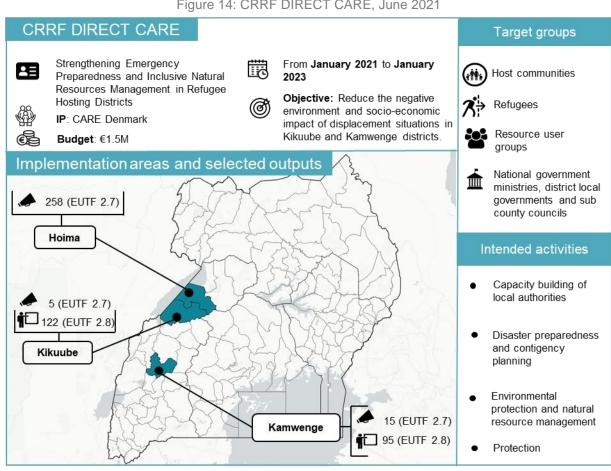


Figure 15: RESET Plus Innovation Fund, June 2021

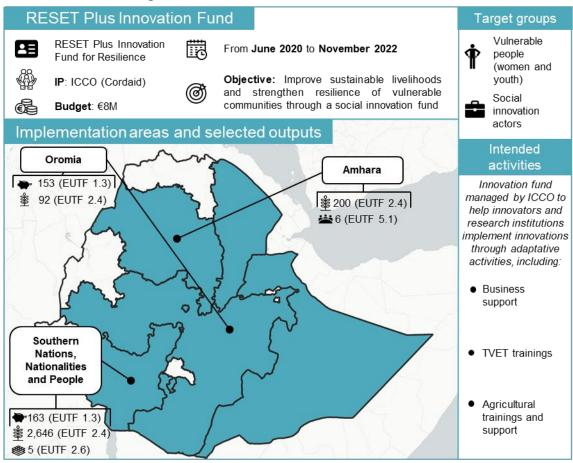
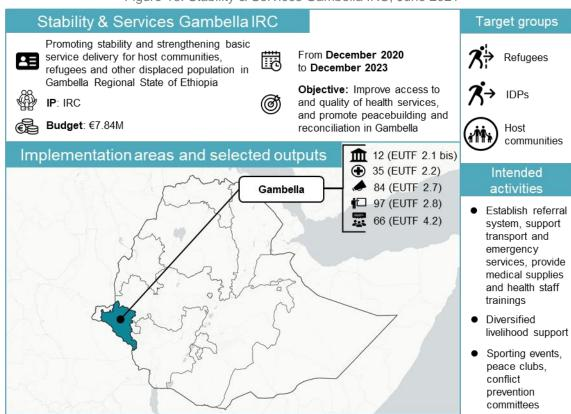


Figure 16: Stability & Services Gambella IRC, June 2021



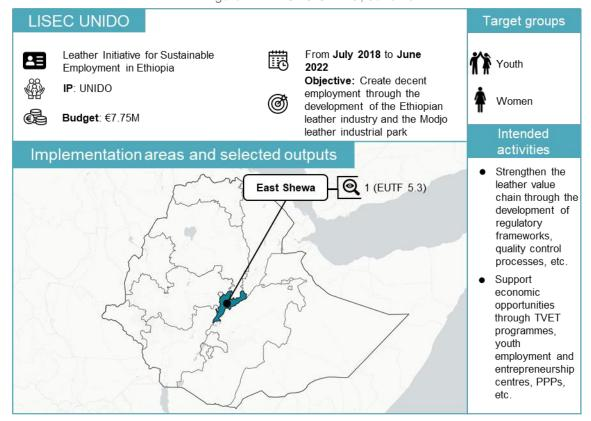


Figure 18: LISEC Job Creation, June 2021



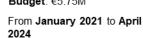


Strengthening social cohesion by supporting local economies and social development initiatives especially for women and youth and enhancing industrial and labour relations in the Modjo Leather City



IP: PIN

Budget: €5.75M



Objective: Strengthen social cohesion and enhance industrial and labour relations in the Modjo Leather City

Intended activities

- Livelihood and MSME support
- Improve quality and efficiency and promote decent work conditions in the leather sector
- Promote and organise at least 20 women's saving groups in Modjo
- Strengthen GBV

 services and
 psychosocial support

Selected outputs



1 multistakeholder group or learning mechanism formed and regularly gathering (EUTF 5.1)

Figure 19: Sudan Transition And Recovery Support-Multi-Donor Trust Fund (STARS MDTF), June 2021

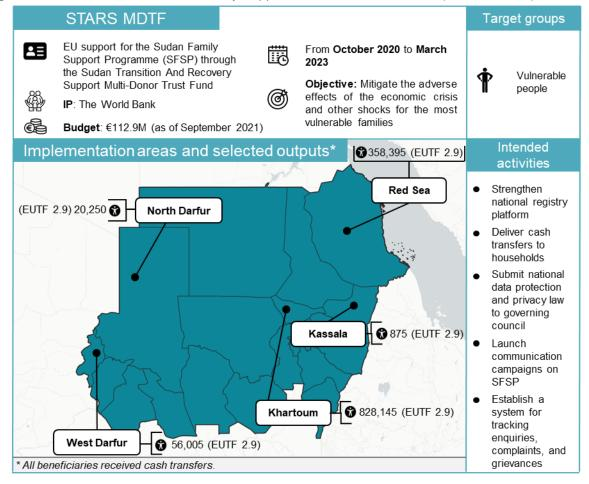


Figure 20: Social Protection System in Sudan ILO, June 2021



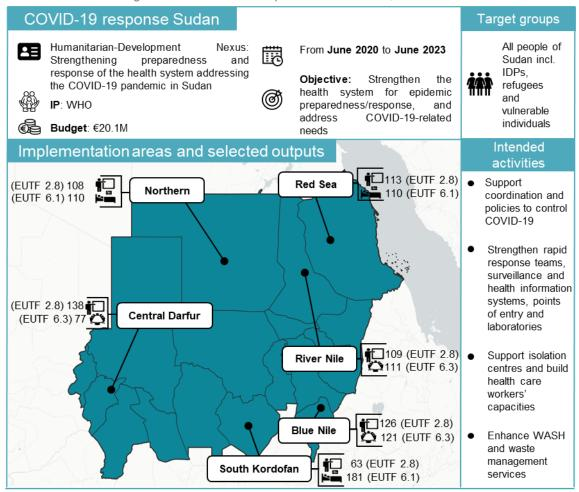


Figure 22: IMPROVE-EU GIZ, June 2021

Budget: €8M





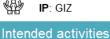
Integrated measures to promote rural-urban value addition and employment



From October 2019 to September 2022



Objective: Increase farmers' incomes and production through new techniques, and provide solutions to adapt farming systems to markets and climate variability



- Deliver trainings on managerial, financial and technical issues
- Establish Farmer Field Schools and facilitate related trainings
- Establish value chain coordination groups
- Introduce improved water harvesting and agricultural techniques

Selected outputs



1,500 people receiving food securityrelated assistance (EUTF 2.4)



3,500 hectares of agricultural and pastoral ecosystems where sustainable management practices have been introduced with EU support (EUTF 2.6)

YES GIZ



Youth, Employment, Skills



From March 2020 to November 2022

Budget: €14.9M



Objective: Improve the ability of young women and men to employment find establish/grow their business



IP: GIZ



Intended activities

- Construct and equip TVET centres
- Provide ToT to TVET teachers
- Develop public-private dialogue platforms and establish/ enhance coordination mechanisms
- Raise awareness on registration and licensing of businesses and start-ups

Selected outputs



41 people benefitting from professional trainings (TVET) and/or skills development (EUTF 1.4)



1 assessment of needs for capacity development of the Supreme Council for Vocational Training and Apprenticeship (EUTF 5.3)

Figure 24: HEALTHPRO GOAL, June 2021

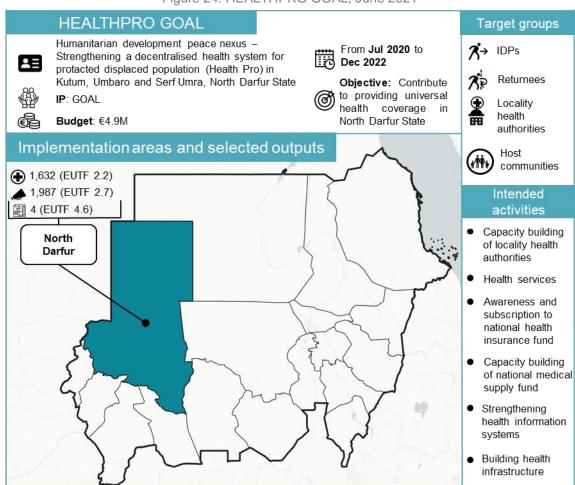


Figure 25: PROTECT DRC, June 2021

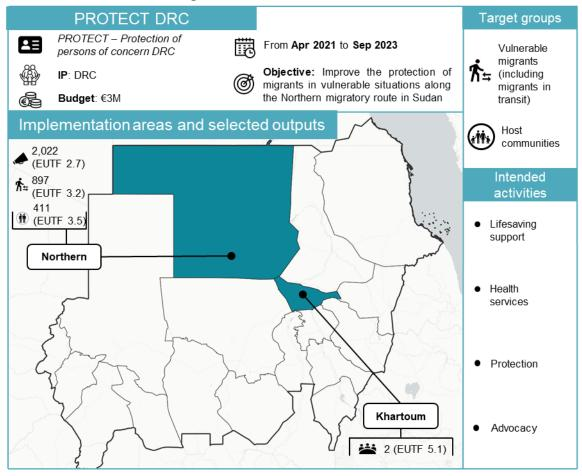


Figure 26: RDPP SD RVO, June 2021



Sudan Democratic Transition HRO UN



Support to the establishment and operationalisation of a UN Human Rights Office in Sudan



Budget: €5M

to Dec 2022

From Jan 2021



Objective: Contribute to achieving sustainable peace, democracy, and creating a just society respecting and upholding human rights of all



IP: OHCHR

Intended activities

- Monitoring and observation of human rights situation
- Capacity building of government and CSOs on human rights
- Development of practical tools for stakeholders

Selected outputs



65 staff trained on governance, conflict prevention and human rights (EUTF 4.2)



3 multi-stakeholder groups and learning mechanisms formed (EUTF 5.1)



5 planning, monitoring, learning, data collection and analysis systems set up (EUTF 5.2)

Figure 28: BRICK UNICEF, June 2021

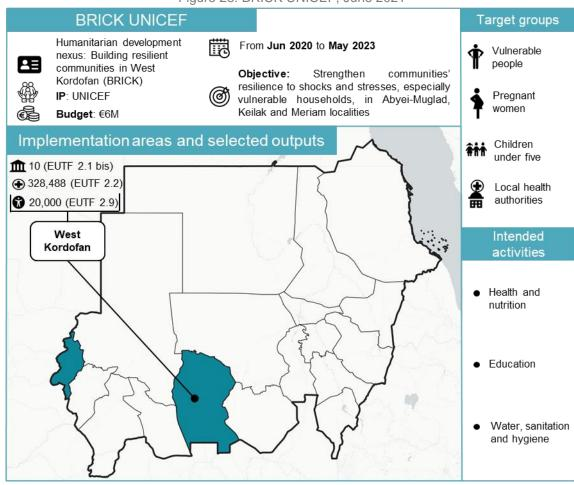


Figure 29: BRICK CONCERN, June 2021

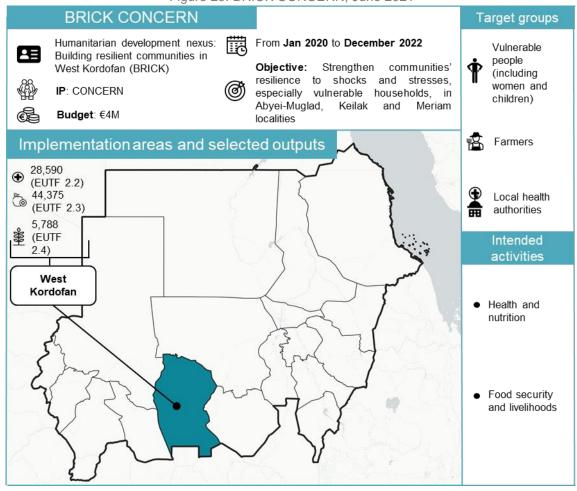


Figure 30: Feeder Roads UNOPS, June 2021

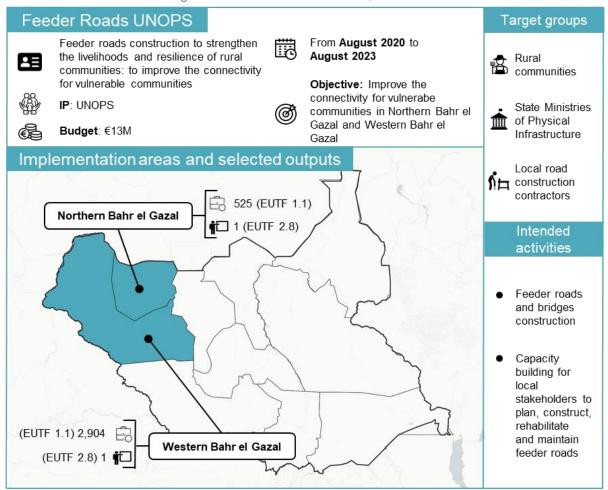


Figure 31: SS Job Creation ITC, June 2021

SS Job Creation ITC



Job Creation and Trade Development for South Sudan



From September 2020 to August 2024



Objective: Improve the competitiveness of MSMEs, employability and entrepreneurial opportunities of the youth and women



IP: ITC

E

Budget: €4.8M

Intended activities

- Development of sector-specific strategies
- TVET and entrepreneurial skills training for youth and women
- Formation and/or strengthening of cooperatives
- Enhancing productive capacity and compliance to standards for MSMEs
- Creation of market linkages

Selected outputs



1 strategy/plan developed (EUTF 4.6)



1 survey conducted (EUTF 5.3)

Feeder Roads WFP Target groups From August 2020 to Feeder roads construction to strengthen Vulnerable October 2024 the livelihoods and resilience of rural people 23 communities: to improve food security of Smallholder Objective: Improve food security the target vulnerable populations farmers of the target vulnerable IP: WFP populations in Northern Bahr el Private sector Gazal and Western Bahr el actors Budget: €22M Intended Implementation areas and selected outputs activities 2,178 (EUTF 1.3) Northern Bahr el Gazal 3 (EUTF 1.5) Promotion of community participation in community assets creation Facilitation of access to agricultural tools and inputs Livelihoods support for vulnerable rural (EUTF 1.3) 757 households Western Bahr el Gazal (EUTF 1.5) 4

Figure 33: Women Empowerment Cordaid, June 2021

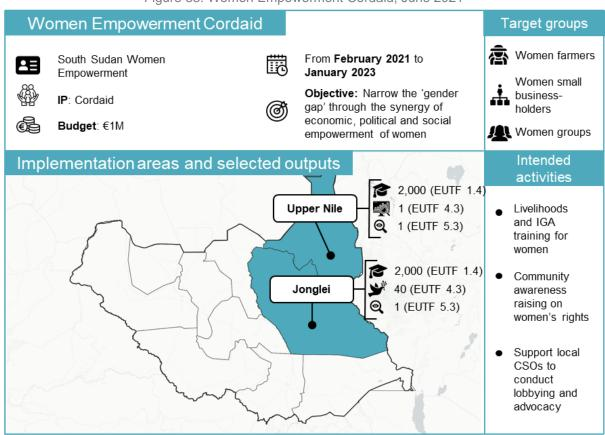


Figure 34: RED Save the Children, June 2021

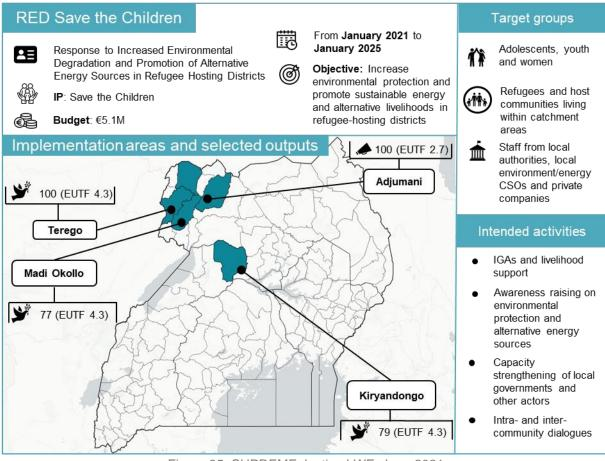
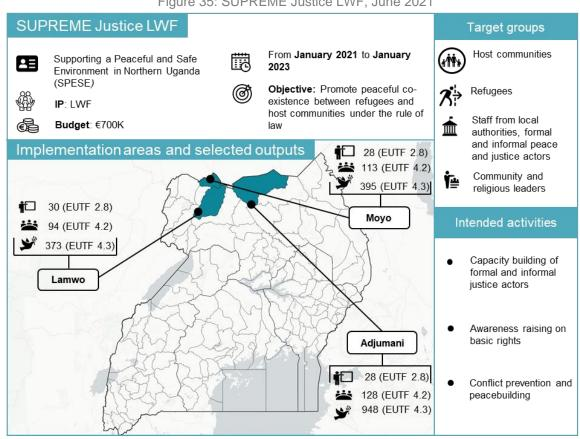


Figure 35: SUPREME Justice LWF, June 2021



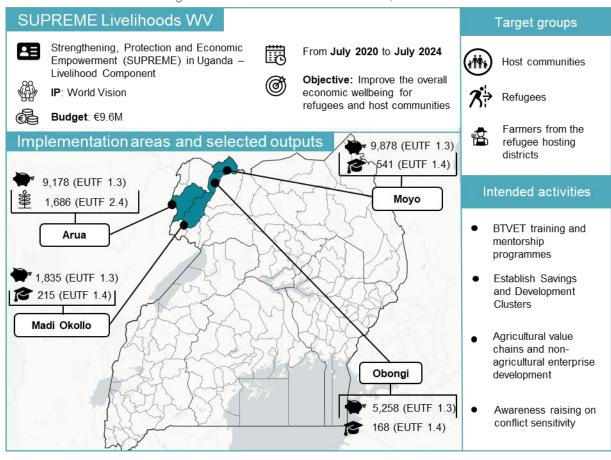
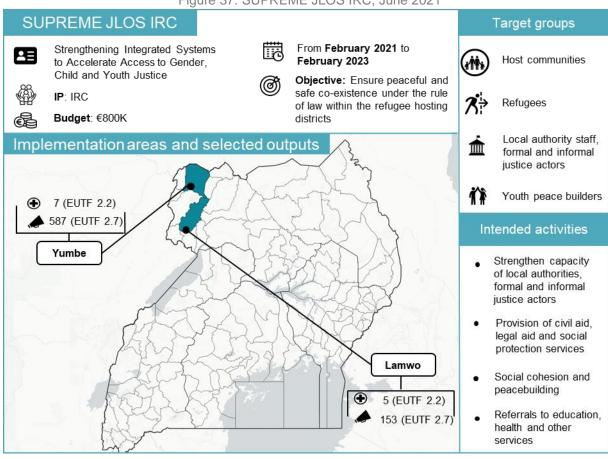


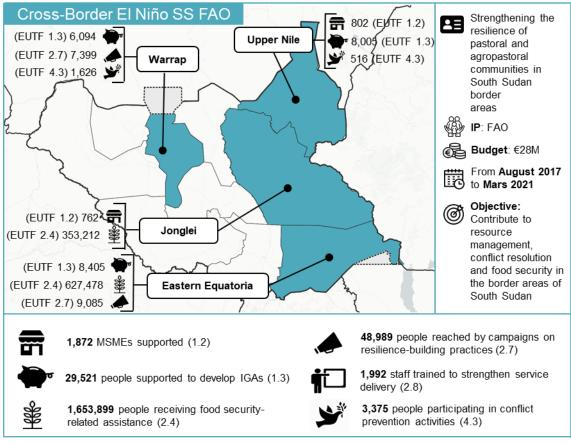
Figure 37: SUPREME JLOS IRC, June 2021



1.3. COMPLETED PROGRAMMES IN \$1 2021 REPORT

1.3.1. SOUTH SUDAN

Figure 38: Cross-Border El Niño SS FAO, June 2021



1.4. LIST OF INDICATORS

EUTF Indicator

- 1.1 Number of direct jobs created or supported through EUTF-funded projects
- 1.2 Number of MSMEs created or supported
- 1.3 Number of people assisted to develop income-generating activities (IGAs)
- 1.4 Number of people benefitting from professional training (TVET) and/or skills development
- 1.5 Number of industrial parks and/or business infrastructure constructed, expanded or improved
- 2.1 Number of local development plans directly supported
- 2.1 bis Number of social infrastructures built and/or rehabilitated
- 2.2 Number of basic social services delivered
- 2.3 Number of people receiving nutrition assistance
- 2.4 Number of people receiving food security-related assistance
- 2.5 Number of local governments and/or communities that adopt and implement local disaster risk reduction strategies
- 2.6 Hectares of agricultural and pastoral ecosystems where sustainable management practices have been introduced with EU support
- 2.7 Number of people reached by sensitisation campaigns on resilience-building practices and basic rights
- 2.8 Number of staff from local authorities and basic service providers benefitting from capacity building to strengthen service delivery
- 2.9 Number of people having improved access to basic social benefits (services and transfers)
- 3.1 Number of projects and initiatives supported by diaspora members
- 3.2 Number of migrants in transit, refugees/asylum seekers and IDPs protected and/or assisted
- 3.3 Number of (potential) migrants reached by information campaigns on migration
- 3.4 Number of voluntary returns supported
- 3.5 Number of returning migrants benefitting from post-arrival assistance
- 3.5 bis Number of returning migrants benefitting from reintegration assistance
- 3.6 Number of institutions and non-state actors strengthened through capacity building or operational support on protection and migration management
- 3.7 Number of individuals trained on migration management and protection
- 3.8 Number of people of concern benefitting from evacuation and resettlement assistance or other durable solutions for evacuees
- 3.10 Number of people benefitting from legal migration and mobility programmes
- 3.11 Number of awareness raising events on migration
- 4.1 Number of infrastructures supported to strengthen governance
- 4.1 bis Number of items of equipment provided to strengthen governance
- 4.2 Number of staff from governmental institutions, internal security forces and relevant non-state actors trained on governance, conflict prevention and human rights
- 4.3 Number of people participating in conflict prevention and human rights activities
- 4.6 Number of strategies, laws, policies and plans developed and / or directly supported
- 5.1 Number of multi-stakeholder groups and learning mechanisms formed and regularly gathering
- 5.2 Number of planning, monitoring, learning, data-collection and analysis systems set up, implemented and / or strengthened
- 5.3 Number of field studies, surveys and other research conducted
- 5.4 Number of regional cooperation initiatives created, launched or supported
- 6.1 Number of COVID-19 pandemic-related supplies provided
- 6.2 Number of people directly benefitting from COVID-19 emergency response activities
- 6.3 Number of entities benefitting from COVID-19 emergency response activities

1.5. CHANGES AND CORRECTIONS

The tables below explain the differences in values reported in this report (S1 2021) and the previous EUTF MLS report (S2 2020). These changes and corrections are due to (i) indicator mapping revisions (when a project activity output and the associated data has been 'remapped' from one EUTF indicator to another), (ii) data corrections provided by the IP, (iii) data corrections made by the MLS team (for example, when unusual patterns are observed in a project's historical data and the IP is unable to provide an explanation in time for the report, the data points are temporarily removed from the database), (iv) a project providing 'new' historical data for a project that was not previously reported to the MLS and (v) newly included projects in the MLS providing historical data retroactively.

STRATEGIC OBJECTIVE 1

EUTF Indicator 1.1

Project	Period	S1 2021 report	S2 2020 report	Diff.	Explanation
ETM Rwanda	2019-Q3	0	16	-16	Indicator mapping revision in MLS
	2019-Q4	0	48	-48	Indicator mapping revision in MLS
	2020-Q1	0	47	-47	Indicator mapping revision in MLS
	2020-Q2	0	47	-47	Indicator mapping revision in MLS
	2020-Q3	0	48	-48	Indicator mapping revision in MLS
	2020-Q4	0	48	-48	Indicator mapping revision in MLS
Stabilis. & peace div. NISF	2020-Q4	5	0	5	Correction from IP
Sustain. Reinteg. ARRA	2019-Q3	4	8	-4	Data correction in MLS
_	2019-Q4	12	24	-12	Data correction in MLS
SSRD WV	2020-Q3	126	0	126	Correction from IP
	2020-Q4	126	0	126	Correction from IP

EUTF Indicator 1.3

Project	Period	S1 2021 report	S2 2020 report	Diff.	Explanation
ETM Rwanda	2019-Q4	0	1	-1	Indicator mapping revision in MLS
	2020-Q1	0	1	-1	Indicator mapping revision in MLS
	2020-Q2	0	1	-1	Indicator mapping revision in MLS
	2020-Q3	0	1	-1	Indicator mapping revision in MLS
	2020-Q4	0	1	-1	Indicator mapping revision in MLS
Access to Markets Darfur WFP	2020-Q4	9,911	9,000	911	Correction from IP
SSRD WV	2020-Q3	582	0	582	Correction from IP
	2020-Q4	582	790	-207	Correction from IP
Self-reliance of South Sudanese	2019-Q4	490	0	490	Indicator mapping revision in MLS
refugees in DRC	2020-Q4	1,550	0	1,550	Indicator mapping revision in MLS
SUPREME Livelihoods WV	2020-Q4	6,591	0	6,591	Project newly included in the MLS

EUTF Indicator 1.4

Project	Period	S1 2021 report	S2 2020 report	Diff.	Explanation
ETM Rwanda	2019-Q3	0	2	-2	Indicator mapping revision in MLS
	2019-Q4	0	6	-6	Indicator mapping revision in MLS
	2020-Q1	0	6	-6	Indicator mapping revision in MLS
	2020-Q2	0	6	-6	Indicator mapping revision in MLS
	2020-Q3	0	6	-6	Indicator mapping revision in MLS
	2020-Q4	0	6	-6	Indicator mapping revision in MLS
RISE GIZ	2020-Q4	113	3,529	-3,416	Data correction in MLS
SUPREME Livelihoods WV	2020-Q4	294	0	294	Project newly included in the MLS

EUTF Indicator 2.1

Project			Period	S1 2021 report	S2 2020 report	Diff.	Explanation
CRRF	Urban	Development					
ACAV		•	2020-Q4	0	1	-1	Indicator mapping revision in MLS

EUTF Indicator 2.1 bis

Project	Period	S1 2021 report	S2 2020 report	Diff.	Explanation
ETM Rwanda	2019-Q3	0	4	-4	Indicator mapping revision in MLS
	2019-Q4	0	11	-11	Indicator mapping revision in MLS
	2020-Q1	0	11	-11	Indicator mapping revision in MLS
	2020-Q2	0	11	-11	Indicator mapping revision in MLS
	2020-Q3	0	11	-11	Indicator mapping revision in MLS
	2020-Q4	0	11	-11	Indicator mapping revision in MLS
RESTORE 2 DFN	2020-Q3	8	4	4	Data correction in MLS
	2020-Q4	48	44	4	Data correction in MLS
Self-reliance of South Sudanese	2019-Q2	0	4	-4	Indicator mapping revision in MLS
refugees in DRC	2019-Q3	0	5	-5	Indicator mapping revision in MLS
_	2019-Q4	516	5	511	Indicator mapping revision in MLS
	2020-Q1	0	4	-4	Indicator mapping revision in MLS
	2020-Q2	11	0	11	Indicator mapping revision in MLS
	2020-Q4	613	0	613	Indicator mapping revision in MLS

EUTF Indicator 2.2

Project	Period	S1 2021 report	S2 2020 report	Diff.	Explanation
Cross-Border VSFG	2020-Q4	11,002	1,000	10,002	Indicator mapping revision in MLS
ETM Rwanda	2019-Q3	0	24	-24	Indicator mapping revision in MLS
	2019-Q4	0	73	-73	Indicator mapping revision in MLS
	2020-Q1	0	72	-72	Indicator mapping revision in MLS
	2020-Q2	0	72	-72	Indicator mapping revision in MLS
	2020-Q3	0	73	-73	Indicator mapping revision in MLS
	2020-Q4	0	73	-73	Indicator mapping revision in MLS
RDPP ET Plan	2020-Q1	116	56	60	Data correction in MLS
RESTORE 2 DFN	2020-Q3	2,367	0	2,367	Q3 data for project was not included
	2020-Q4	2,367	0	2,367	Q4 data for project was not included
Self-reliance of South Sudanese	2019-Q2	1,293	443	850	Indicator mapping revision in MLS
refugees in DRC	2019-Q3	0	448	-448	Indicator mapping revision in MLS
-	2019-Q4	13,540	448	13,092	Indicator mapping revision in MLS
	2020-Q1	0	443	-443	Indicator mapping revision in MLS
	2020-Q2	2,987	0	2,987	Indicator mapping revision in MLS
	2020-Q4	545	0	545	Indicator mapping revision in MLS

EUTF Indicator 2.3

Project	Period	S1 2021 report	S2 2020 report	Diff.	Explanation
ETM Rwanda	2019-Q3	0	1	-1	Indicator mapping revision in MLS
	2019-Q4	0	2	-2	Indicator mapping revision in MLS
	2020-Q1	0	2	-2	Indicator mapping revision in MLS
	2020-Q2	0	2	-2	Indicator mapping revision in MLS
	2020-Q3	0	2	-2	Indicator mapping revision in MLS
	2020-Q4	0	2	-2	Indicator mapping revision in MLS

EUTF Indicator 2.4

Project	Period	S1 2021 report	S2 2020 report	Diff.	Explanation
Access to Markets Darfur WFP	2020-Q4	6,079	8,210	-2,131	Correction from IP
SSRD WV	2020-Q3	316	0	316	Correction from IP
	2020-Q4	316	329	-13	Correction from IP
SUPREME Livelihoods WV	2020-Q4	425	0	425	Project newly included in the MLS
IMPROVE-EU GIZ	2020-Q3	900	0	900	Project newly included in the MLS

EUTF Indicator 2.6

		S1 2021	S2 2020		Explanation
Project	Period	report	report	Diff.	
IMPROVE-EU GIZ	2020-Q3	1,890	0	1,890	Project newly included in the MLS

EUTF Indicator 2.7

Project	Period	S1 2021 report	S2 2020 report	Diff.	Explanation
ETM Rwanda	2019-Q3	0	16	-16	Indicator mapping revision in MLS
	2019-Q4	0	49	-49	Indicator mapping revision in MLS
	2020-Q1	0	48	-48	Indicator mapping revision in MLS
	2020-Q2	0	48	-48	Indicator mapping revision in MLS
	2020-Q3	0	49	-49	Indicator mapping revision in MLS
	2020-Q4	0	49	-49	Indicator mapping revision in MLS
RESTORE 2 DFN	2020-Q3	25,725	0	25,725	Q3 data for project was not included
	2020-Q4	25,725	0	25,725	Q4 data for project was not included

EUTF Indicator 2.8

Project	Period	S1 2021 report	S2 2020 report	Diff.	Explanation
RESET Plus SC	2019-Q4	0	2 2	-2	Correction from IP
KESET TIUS SC	2020-Q3	0	16	-16	Correction from IP
	2020 - Q3	U	10	-10	
RESTORE 2 DFN	2020-Q3	218	78	140	Q3 data for project was not included
	2020-Q4	147	7	140	Q4 data for project was not included
EQUIP EF	2019-Q4	0	166	-166	Correction from IP (Mapping revision)
Wadi El Ku / UNEP	2020-Q4	25	985	-960	Correction from IP
IMPROVE-EU GIZ	2020-Q2	24	0	24	Project newly included in the MLS

EUTF Indicator 2.9

Project	Period	S1 2021 report	S2 2020 report	Diff.	Explanation
ETM Rwanda	2019-Q3	0	32	-32	Indicator mapping revision in MLS
	2019-Q4	0	97	-97	Indicator mapping revision in MLS
	2020-Q1	0	96	-96	Indicator mapping revision in MLS
	2020-Q2	0	96	-96	Indicator mapping revision in MLS
	2020-Q3	0	97	-97	Indicator mapping revision in MLS
	2020-Q4	0	97	-97	Indicator mapping revision in MLS
SINCE	2020-Q3	4,610	0	4,610	Indicator mapping revision in MLS
	2020-Q4	163	0	163	Indicator mapping revision in MLS
SSRD WV	2020-Q3	511	489	22	Correction from IP
	2020-Q4	511	248	263	Correction from IP
Youth KE RUSI	2020-Q2	84	0	84	Indicator mapping revision in MLS
HPF III WHO-COVID Response	2020-Q3	0	10,445	-10,445	Indicator mapping revision in MLS
	2020-Q4	0	10,444	-10,444	Indicator mapping revision in MLS
Self-reliance of South Sudanese	2019-Q2	0	2,207	-2,207	Indicator mapping revision in MLS
refugees in DRC	2019-Q3	0	2,232	-2,232	Indicator mapping revision in MLS
-	2019-Q4	1,207	2,232	-1,025	Indicator mapping revision in MLS

2020-Q1	0	2,207	-2,207	Indicator mapping revision in MLS
2020-Q2	584	0	584	Indicator mapping revision in MLS
2020-Q4	1,689	0	1,689	Indicator mapping revision in MLS

STRATEGIC OBJECTIVE 3

EUTF Indicator 3.2

Project	Period	S1 2021 report	S2 2020 report	Diff.	Explanation
ETM Rwanda	2019-Q3	33	20	13	Indicator mapping revision in MLS
	2019-Q4	101	62	39	Indicator mapping revision in MLS
	2020-Q1	109	61	48	Indicator mapping revision in MLS
	2020-Q2	33	61	-28	Indicator mapping revision in MLS
	2020-Q3	21	62	-41	Indicator mapping revision in MLS
	2020-Q4	22	62	-40	Indicator mapping revision in MLS
Self-reliance of South Sudanese	2019-Q4	1,207	0	1,207	Indicator mapping revision in MLS
refugees in DRC	2020-Q2	584	0	584	Indicator mapping revision in MLS
	2020-Q4	678	0	678	Indicator mapping revision in MLS

EUTF Indicator 3.6

_Project	Period	S1 2021 _ report _	S2 2020 report	Diff.	Explanation
DISRUPTING CN CIVIPOL	2020-Q1	60	0	60	Project newly included in the MLS
	2020-Q2	26	0	26	Project newly included in the MLS
	2020-Q3	50	0	50	Project newly included in the MLS
	2020-Q4	52	0	52	Project newly included in the MLS

EUTF Indicator 3.7

Project	Period	S1 2021 report	S2 2020 report	Diff.	Explanation
ETM Rwanda	2019-Q3	0	1	-1	Indicator mapping revision in MLS
	2019-Q4	0	2	-2	Indicator mapping revision in MLS
	2020-Q1	0	2	-2	Indicator mapping revision in MLS
	2020-Q2	0	2	-2	Indicator mapping revision in MLS
	2020-Q3	0	2	-2	Indicator mapping revision in MLS
	2020-Q4	0	2	-2	Indicator mapping revision in MLS
Free Movt ILO	2019-Q4	94	129	-35	Data correction in MLS
DISRUPTING CN CIVIPOL	2020-Q1	118	0	118	Project newly included in the MLS
	2020-Q2	42	0	42	Project newly included in the MLS
	2020-Q3	119	0	119	Project newly included in the MLS
	2020-Q4	168	0	168	Project newly included in the MLS

EUTF Indicator 3.8

Project	Period	S1 2021 report	S2 2020 report	Diff.	Explanation
ETM Rwanda	2019-Q3	75	66	9	Indicator mapping revision in MLS
	2019-Q4	231	240	-9	Indicator mapping revision in MLS
	2020-Q1	1	0	1	Indicator mapping revision in MLS
	2020-Q4	212	209	3	Indicator mapping revision in MLS

STRATEGIC OBJECTIVE 4

EUTF Indicator 4.2

Project	Period	S1 2021 report	S2 2020 report	Diff.	Explanation
SSRD WV	2020-Q3 2020-Q4	251 251	90 260	162 -8	Correction from IP Correction from IP

EUTF Indicator 4.3

Project	Period	S1 2021 report	S2 2020 report	Diff.	Explanation
SSRD WV	2020-Q3	712	93	619	Correction from IP
	2020-Q4	697	266	432	Correction from IP
Self-reliance of South Sudanese	2019-Q4	7,786	0	7,786	Indicator mapping revision in MLS
refugees in DRC	2020-Q2	75,000	0	75,000	Indicator mapping revision in MLS
	2020-Q4	5,632	0	5,632	Indicator mapping revision in MLS
SUPREME Livelihoods WV	2020-Q4	363	0	363	Project newly included in the MLS

EUTF Indicator 4.6

Project			Period	S1 2021 report	S2 2020 report	Diff.	Explanation
Free Mo	vt IGAD		2020-Q1	0	1	-1	Indicator mapping revision in MLS
RISE C	ARE		2020-Q4	2	1	1	Indicator mapping revision in MLS
CRRF	Urban	Development					Indicator mapping revision in MLS
ACAV			2020-Q4	1	0	1	

STRATEGIC OBJECTIVE 5

EUTF Indicator 5.1

Project	Period	S1 2021 report	S2 2020 report	Diff.	Explanation
CRRF ET UNHCR	2019-Q2	2	3	-1	Indicator mapping revision in MLS
	2019-Q3	3	4	-1	Indicator mapping revision in MLS
	2019-Q4	1	4	-3	Indicator mapping revision in MLS
	2020-Q1	0	5	-5	Indicator mapping revision in MLS
	2020-Q2	0	5	-5	Indicator mapping revision in MLS
	2020-Q3	0	2	-2	Indicator mapping revision in MLS
	2020-Q4	0	4	-4	Indicator mapping revision in MLS
SUPREME Livelihoods WV	2020-Q4	119	0	119	Project newly included in the MLS

EUTF Indicator 5.2

Project	Period	S1 2021 report	S2 2020 report	Diff.	Explanation
SSRD WV	2020-Q3	1	0	1	Correction from IP
	2020-Q4	1	0	1	Correction from IP
SUPREME Livelihoods WV	2020-Q4	3	0	3	Project newly included in the MLS

EUTF Indicator 5.3

Project	Period	S1 2021 report	S2 2020 report	Diff.	Explanation
SUPREME Livelihoods WV	2020-Q4	2	0	2	Project newly included in the MLS
YES GIZ	2020-Q4	1	0	1	Project newly included in the MLS

STRATEGIC OBJECTIVE 6

EUTF Indicator 6.1

Project	Period	S1 2021 report	S2 2020 report	Diff.	Explanation
Cross-Border VSFG	2020-Q4	0	10,002	-10,002	Indicator mapping revision in MLS

EUTF Indicator 6.2

Project	Period	S1 2021 report	S2 2020 report	Diff.	Explanation
SINCE	2020-Q3	0	4,610	-4,610	Indicator mapping revision in MLS
	2020-Q4	0	163	-163	Indicator mapping revision in MLS
Youth KE RUSI	2020-Q2	271	355	-84	Indicator mapping revision in MLS
COVID Response WHO	2020-Q3	10,445	0	10,445	Indicator mapping revision in MLS
-	2020-Q4	10,444	0	10,444	Indicator mapping revision in MLS

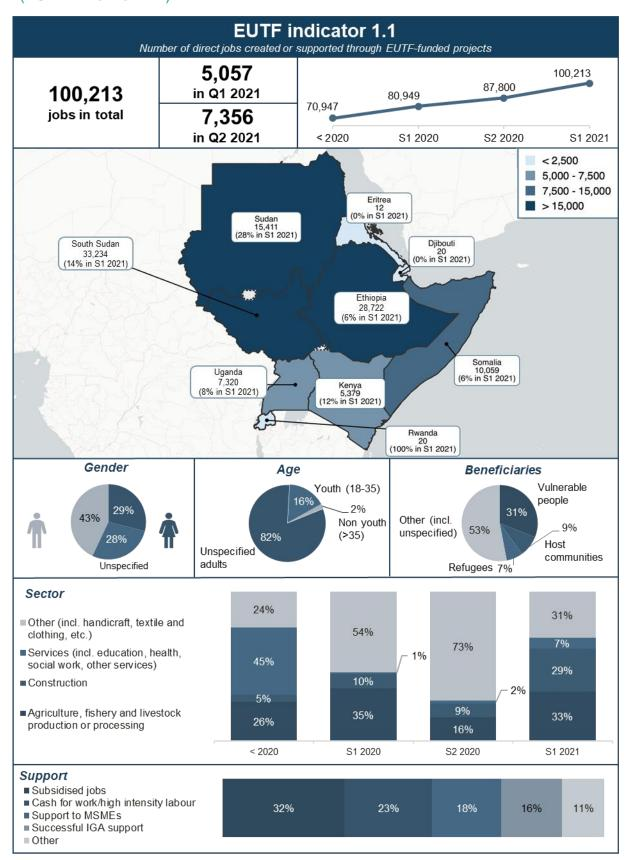
EUTF Indicator 6.3

		S1 2021	S2 2020		Explanation
Project	Period	report	report	Diff.	
Cross-Border BORESHA DRC	2020-Q3	37	27	10	Data correction in MLS

1.6. ONE PAGER PER INDICATOR

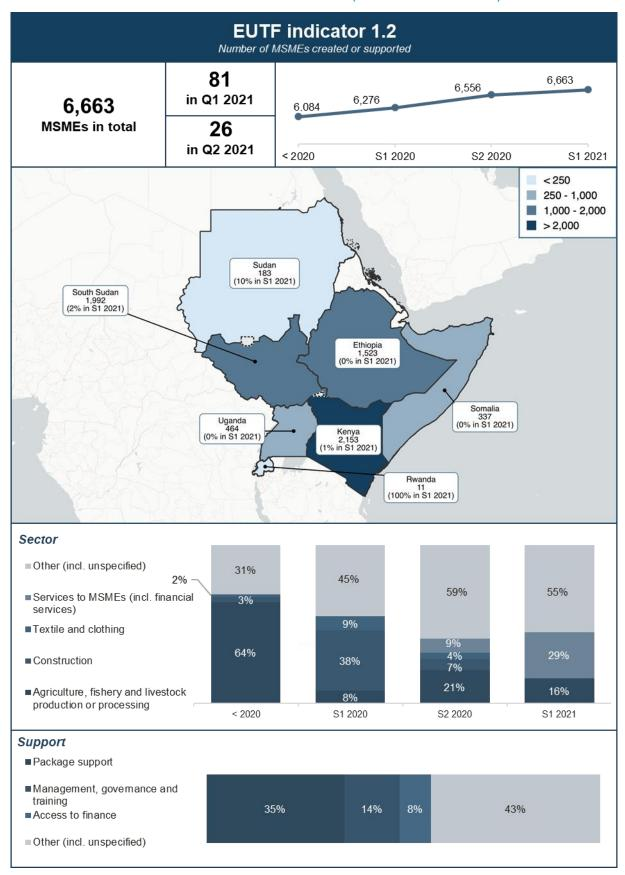
The data presented below is as of June 2021. Data from regional projects has been allocated to the respective country of delivery, leading to some differences between the numbers provided in the maps below and numbers reported in the country sections in the main report (which exclude Regional project data). When the values for each country do not add up to the overall indicator total in the upper left-hand corner, it is due to data reported with unspecified locations. In addition, the percentages in the vertical stacked bar graphs refer only to outputs reported within the specified period and therefore are not cumulative.

1.6.1. Number of direct jobs created or supported through EUTF-funded projects (EUTF indicator 1.1)¹

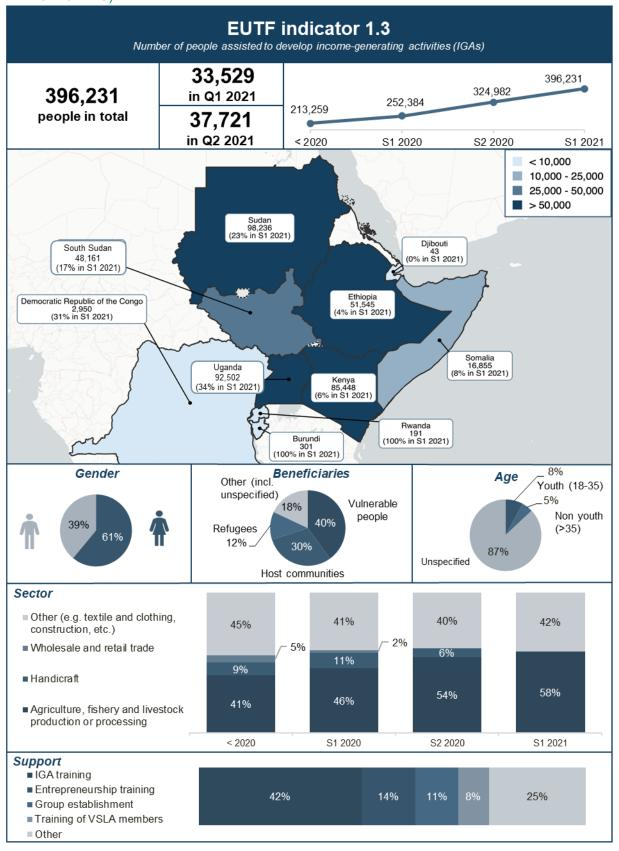


¹ The map in this visual excludes 35 reported jobs for which the country is unspecified. MLS HoA S1 2021 REPORT – ANNEXES

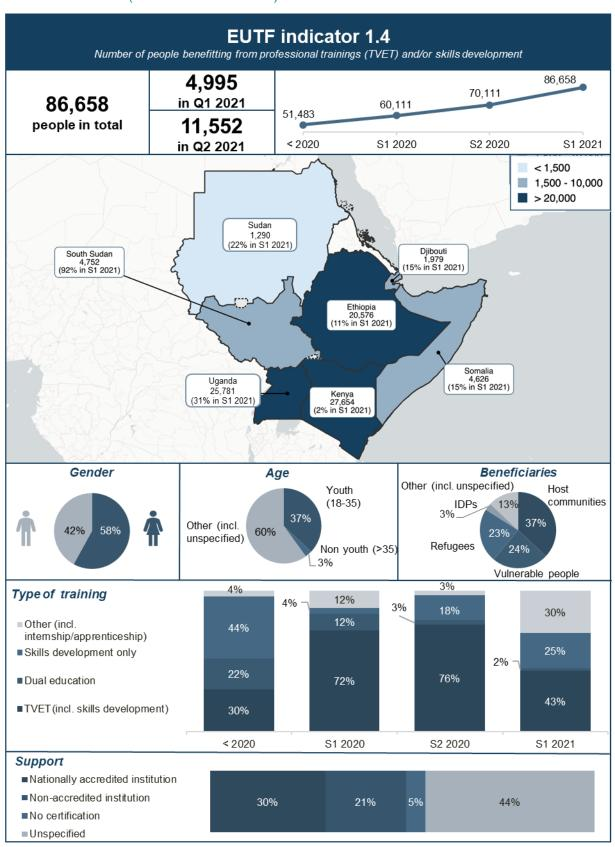
1.6.2. NUMBER OF MSMES CREATED OR SUPPORTED (EUTF INDICATOR 1.2)



1.6.3. Number of people assisted to develop income-generating activities (IGAs) (EUTF indicator 1.3)

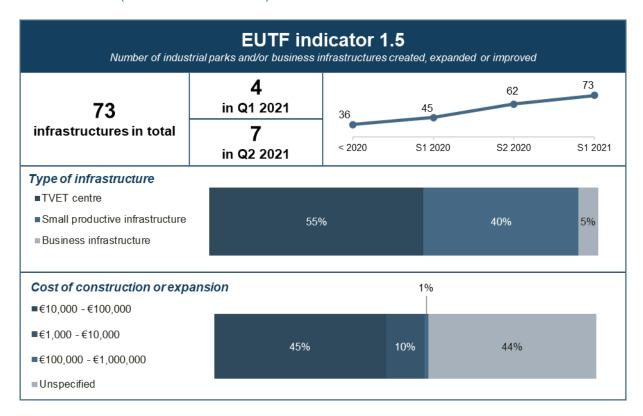


1.6.4. Number of people benefitting from professional training (TVET) and/or skills development (EUTF indicator 1.4) 1

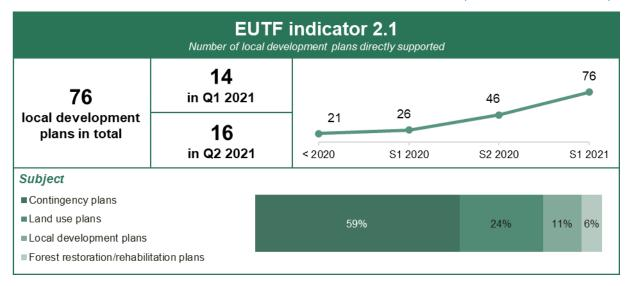


¹ The map in this visual excludes 22 reported beneficiaries for which the country is unspecified.

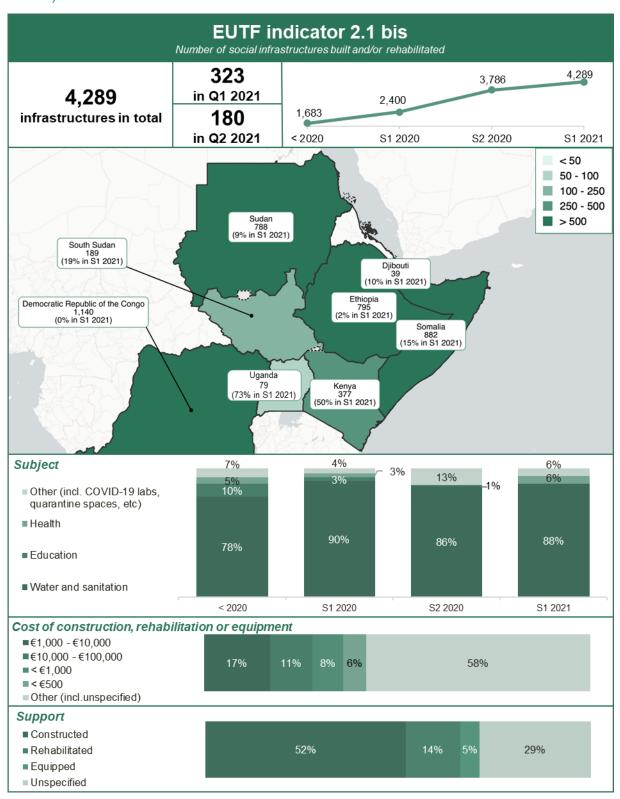
1.6.5. Number of industrial parks and/or business infrastructure created, expanded or improved (EUTF indicator 1.5)



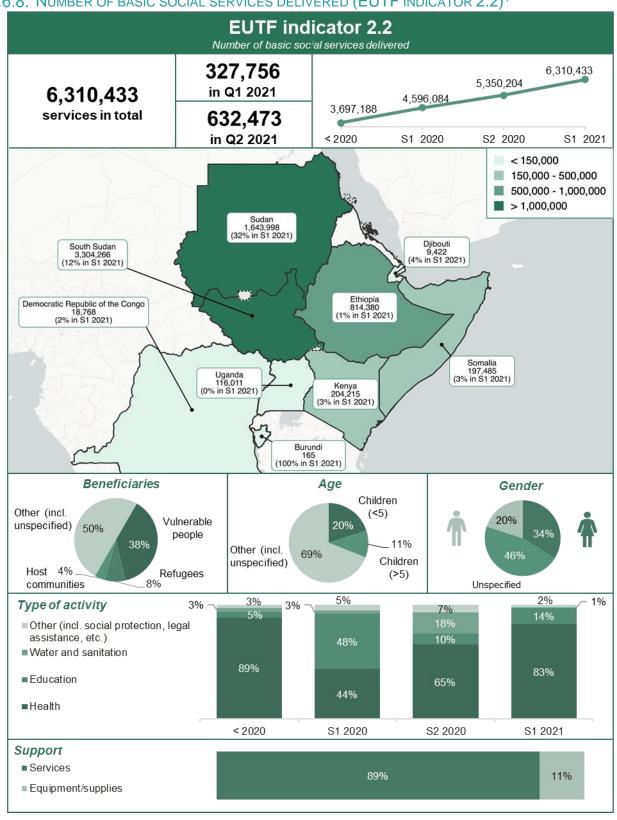
1.6.6. NUMBER OF LOCAL DEVELOPMENT PLANS DIRECTLY SUPPORTED (EUTF INDICATOR 2.1)



1.6.7. Number of social infrastructures built and/or rehabilitated (EUTF indicator 2.1 bis)

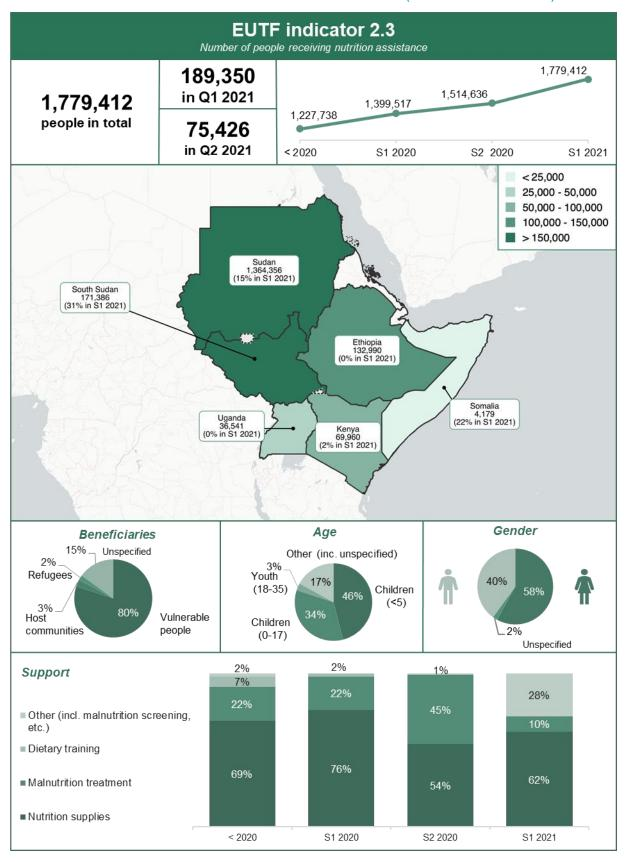


1.6.8. Number of basic social services delivered (EUTF indicator 2.2)1

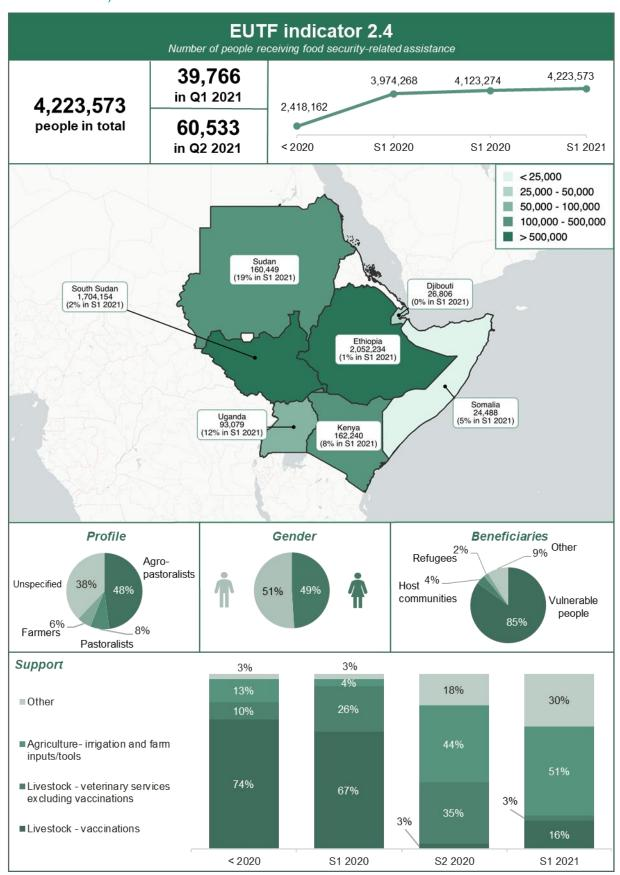


¹ The map in this visual excludes 1,724 reported services for which the country is unspecified. MLS HoA S1 2021 REPORT - ANNEXES

1.6.9. Number of People Receiving Nutrition assistance (EUTF Indicator 2.3)

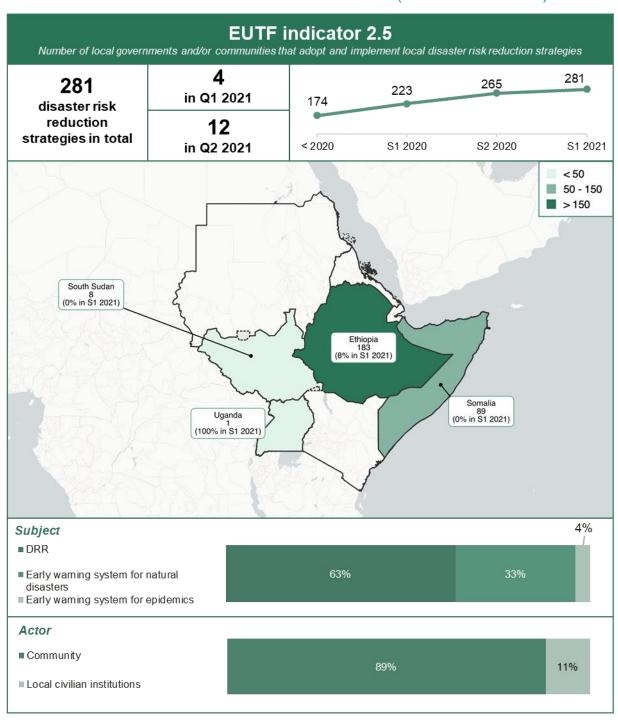


1.6.10. Number of people receiving food security-related assistance (EUTF indicator 2.4)¹

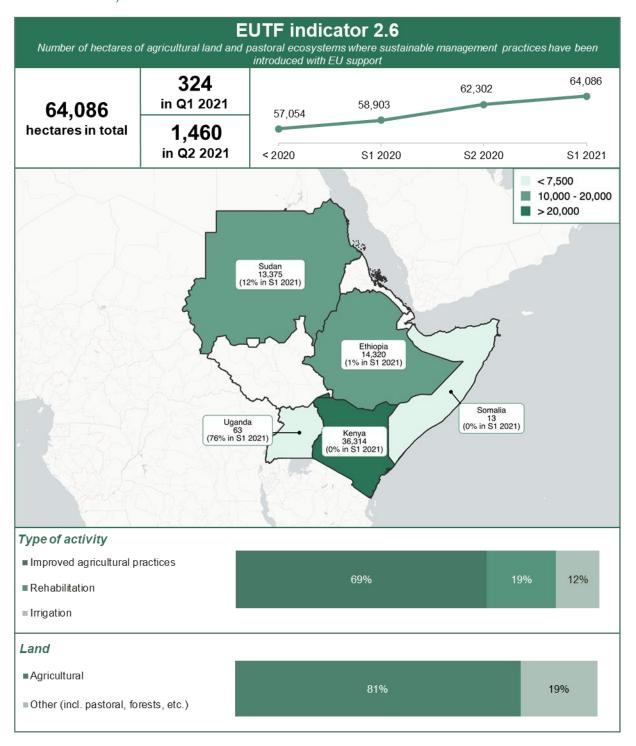


 $^{^{\}rm 1}$ The map in this visual excludes 124 reported beneficiaries for which the country is unspecified. MLS HoA S1 2021 REPORT – ANNEXES

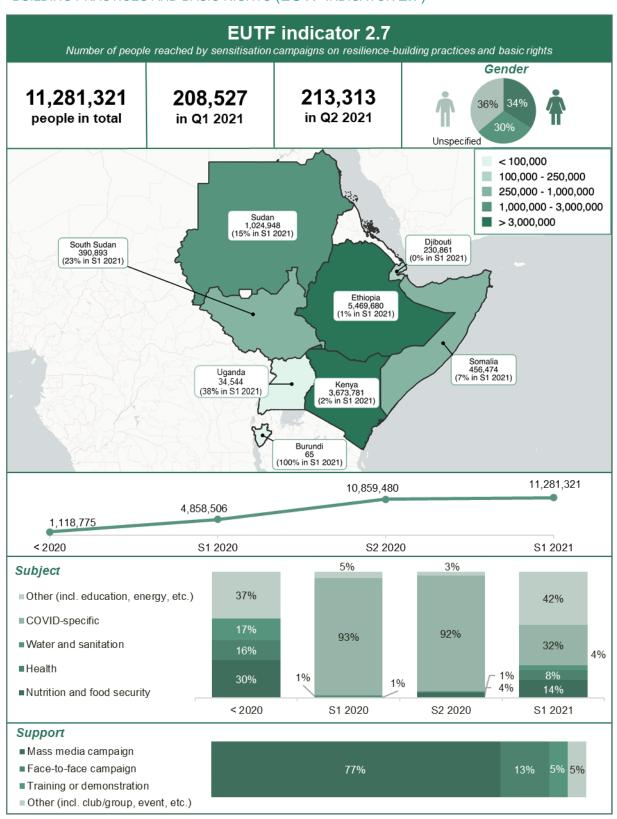
1.6.11. Number of local governments and/or communities that adopt and implement local disaster risk reduction strategies (EUTF indicator 2.5)



1.6.12. NUMBER OF HECTARES OF AGRICULTURAL LAND AND PASTORAL ECOSYSTEMS WHERE SUSTAINABLE MANAGEMENT PRACTICES HAVE BEEN INTRODUCED WITH EU SUPPORT (EUTF INDICATOR 2.6)

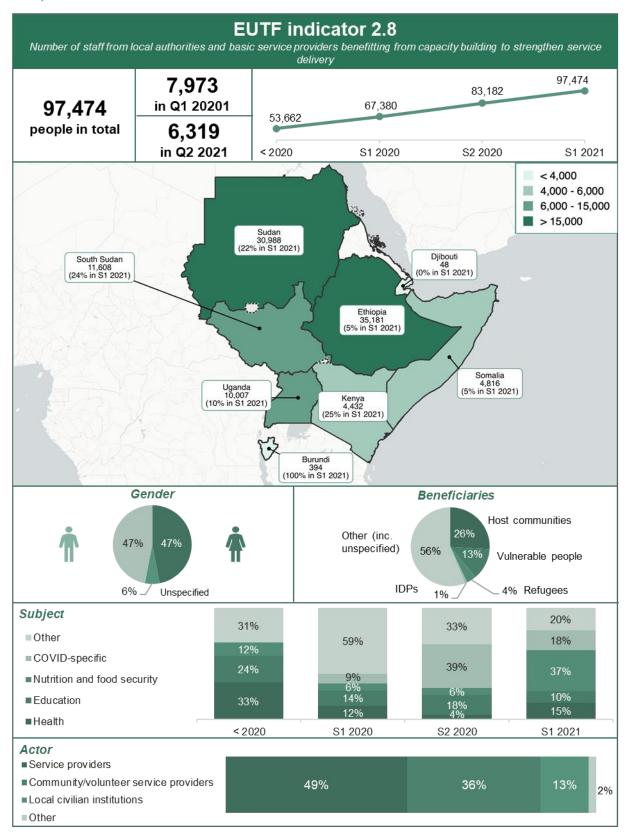


1.6.13. Number of People Reached by Sensitisation Campaigns on Resilience-Building Practices and Basic Rights (EUTF Indicator 2.7)¹

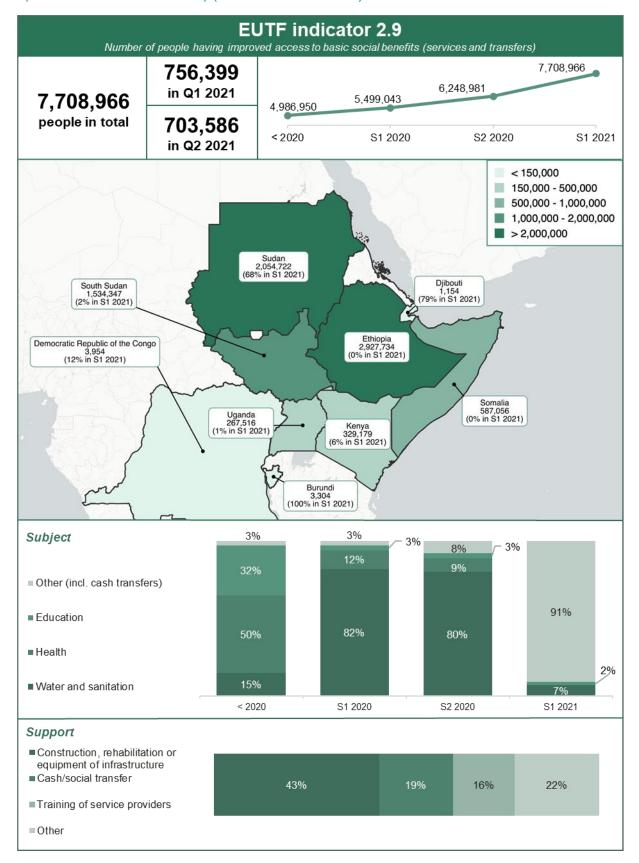


¹ The map in this visual excludes 75 reported beneficiaries for which the country is unspecified.

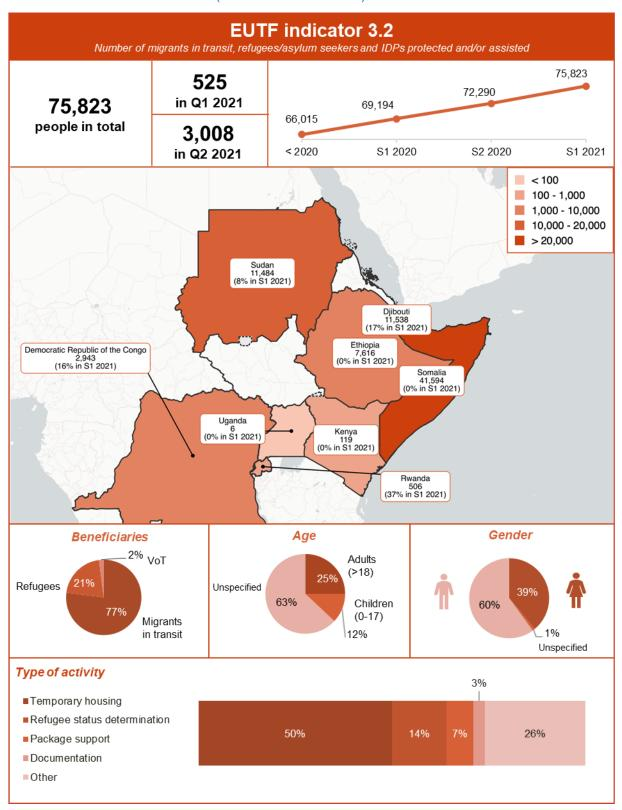
1.6.14. Number of staff from local authorities and basic service providers benefitting from capacity building to strengthen service delivery (EUTF Indicator 2.8)



1.6.15. Number of people having improved access to basic social benefits (services and transfers) (EUTF indicator 2.9)

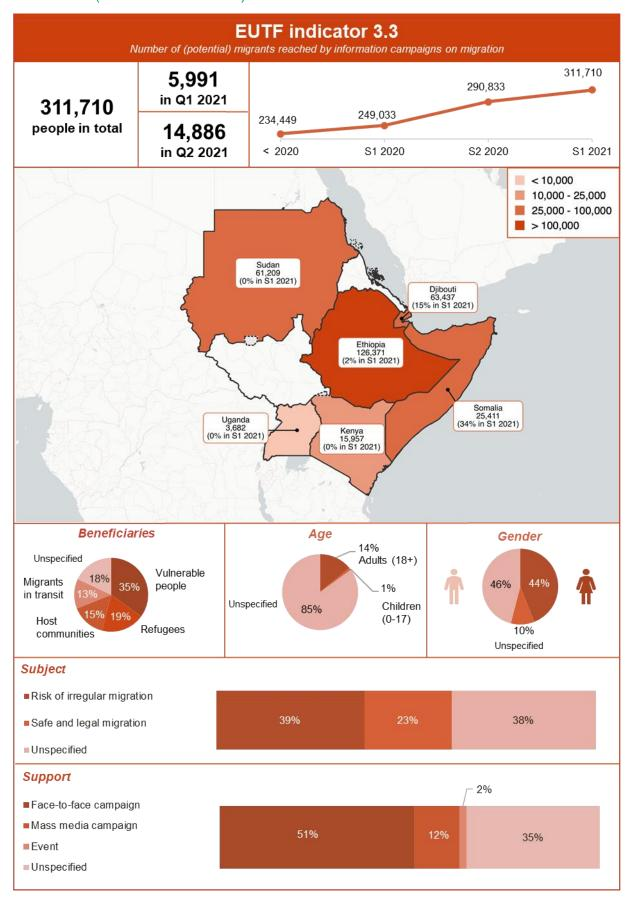


1.6.16. Number of migrants in transit, refugees/asylum seekers and IDPs protected and/or assisted (EUTF indicator 3.2)¹

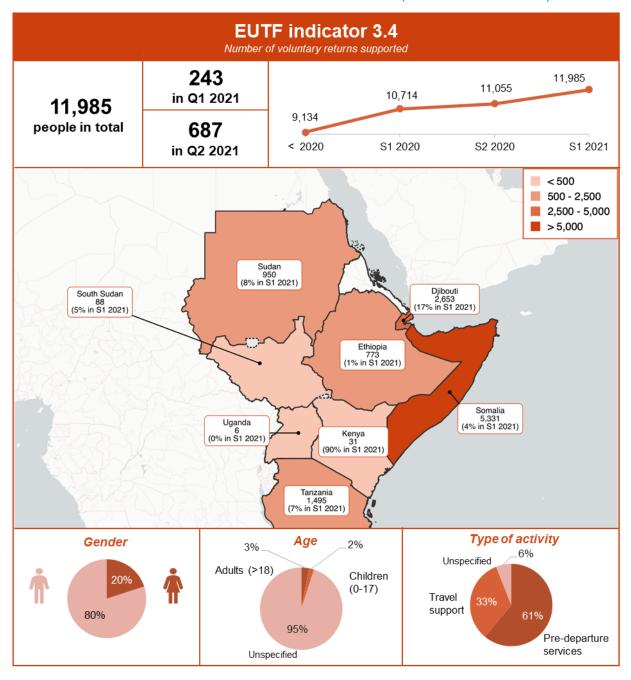


¹ The map in this visual excludes 17 reported beneficiaries for which the country is unspecified. MLS HoA S1 2021 REPORT – ANNEXES

1.6.17. Number of (potential) migrants reached by information campaigns on migration (EUTF indicator 3.3)¹

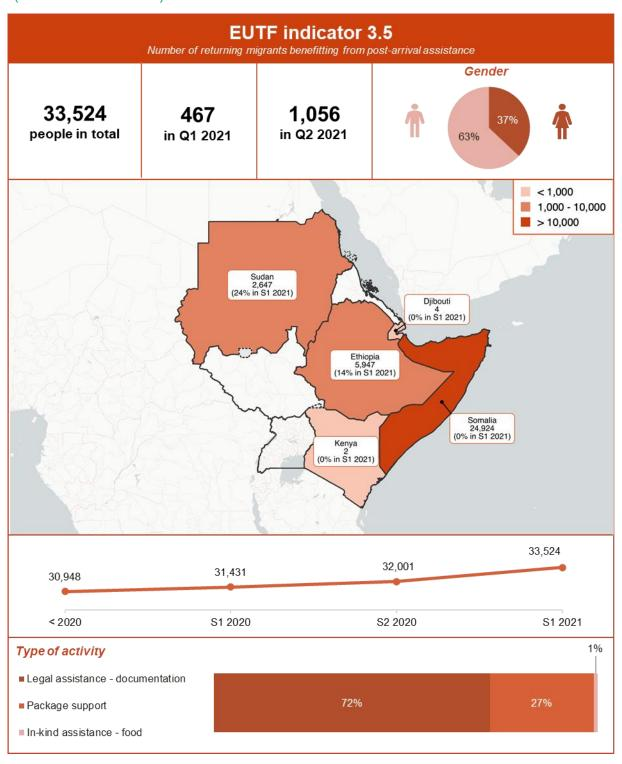


1.6.18. Number of voluntary returns supported (EUTF indicator 3.4)2

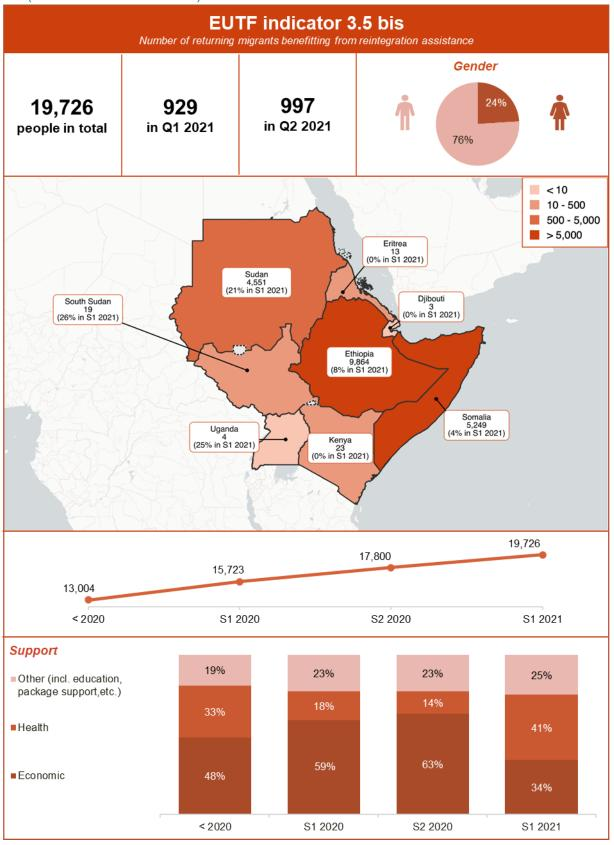


¹ The map in this visual excludes 15,643 reported beneficiaries for which the country is unspecified. ² The map in this visual excludes 658 reported beneficiaries for which the country is unspecified. MLS HoA S1 2021 REPORT - ANNEXES

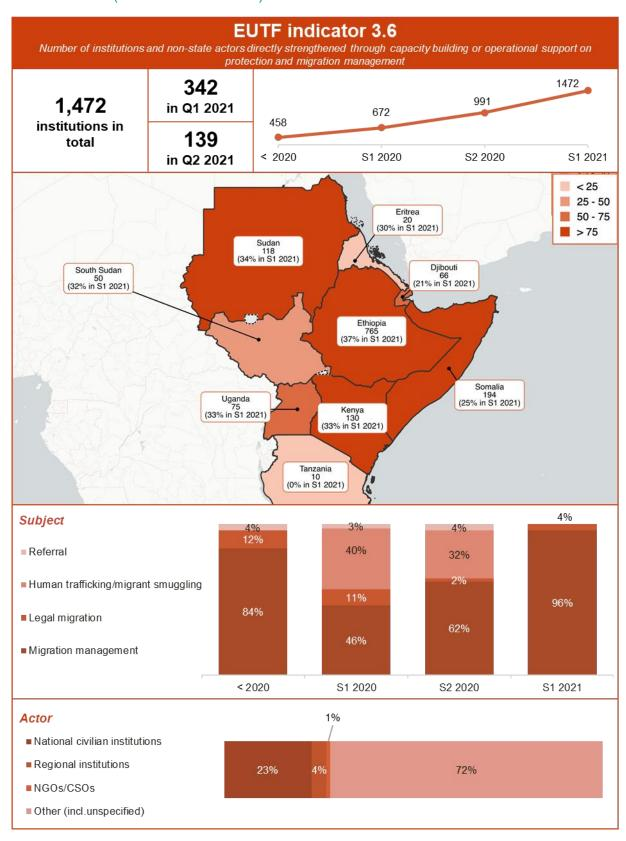
1.6.19. Number of returning migrants benefitting from post-arrival assistance (EUTF indicator 3.5)



1.6.20. Number of returning migrants benefitting from reintegration assistance (EUTF indicator 3.5 bis)

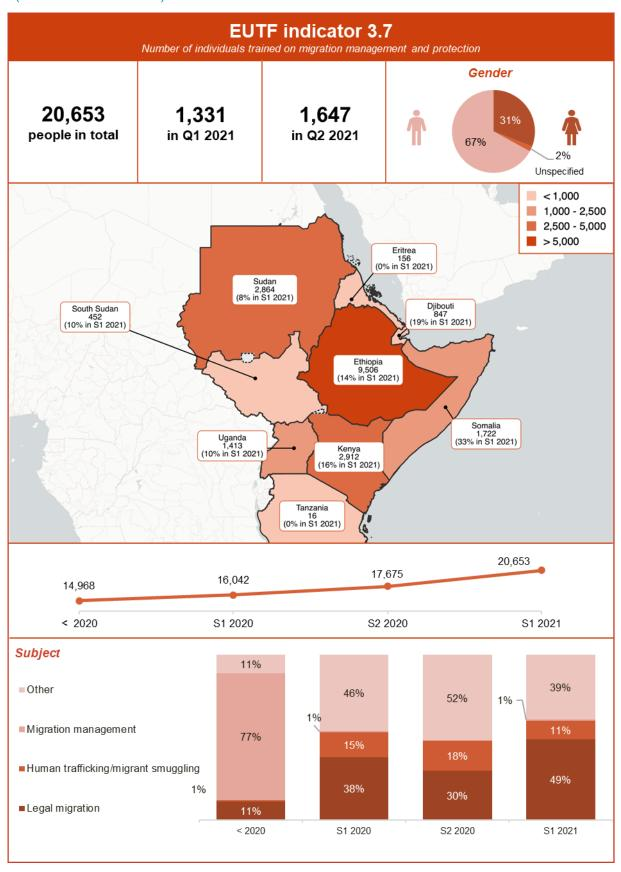


1.6.21. Number of institutions and non-state actors directly strengthened through capacity building or operational support on protection and migration management (EUTF indicator 3.6)¹



¹ The map in this visual excludes 44 reported beneficiaries for which the country is unspecified.

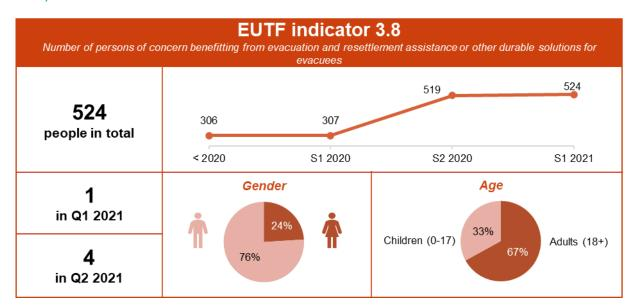
1.6.22. Number of individuals trained on migration management and protection (EUTF indicator 3.7)¹



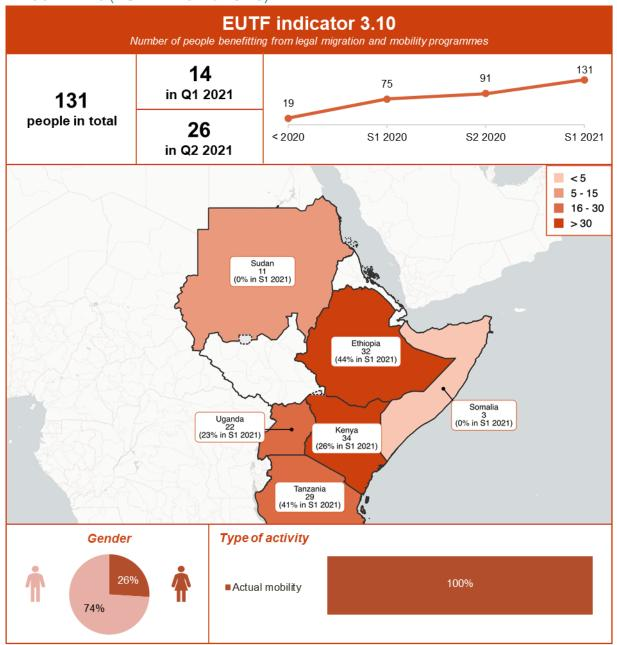
¹ The map in this visual excludes 765 reported beneficiaries for which the country is unspecified.

MLS HoA S1 2021 REPORT – ANNEXES

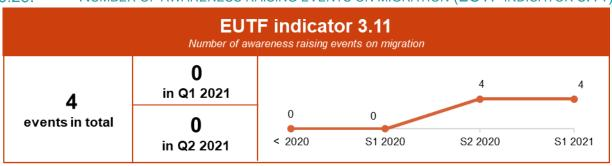
1.6.23. Number of people of concern benefitting from evacuation and resettlement assistance or other durable solutions for evacuees (EUTF indicator 3.8)



1.6.24. Number of people benefitting from legal migration and mobility programmes (EUTF indicator 3.10)

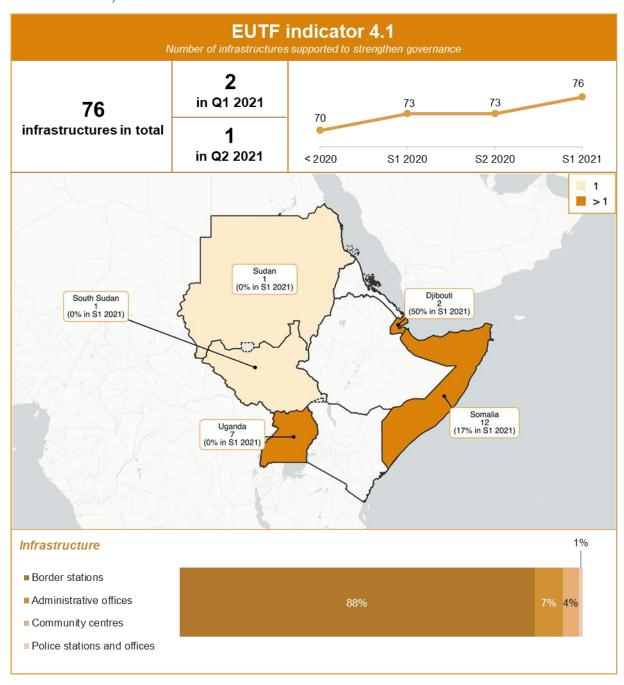


1.6.25. Number of awareness raising events on migration (EUTF indicator 3.11)¹



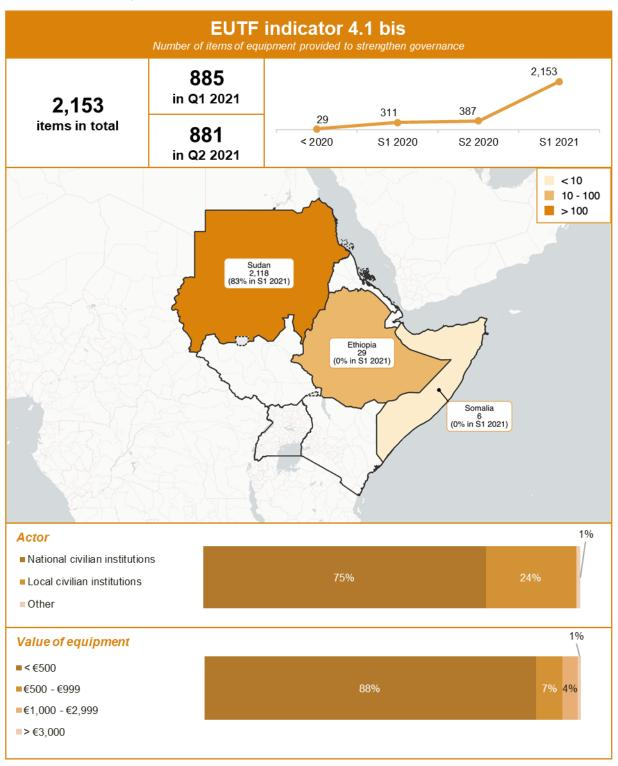
¹ EUTF indicator 3.11 was created during the methodological changes to the EUTF common output indicators that took place in 2020. For this reason, no outputs were reported against this indicator before 2020.

1.6.26. Number of infrastructures supported to strengthen governance (EUTF indicator 4.1)¹

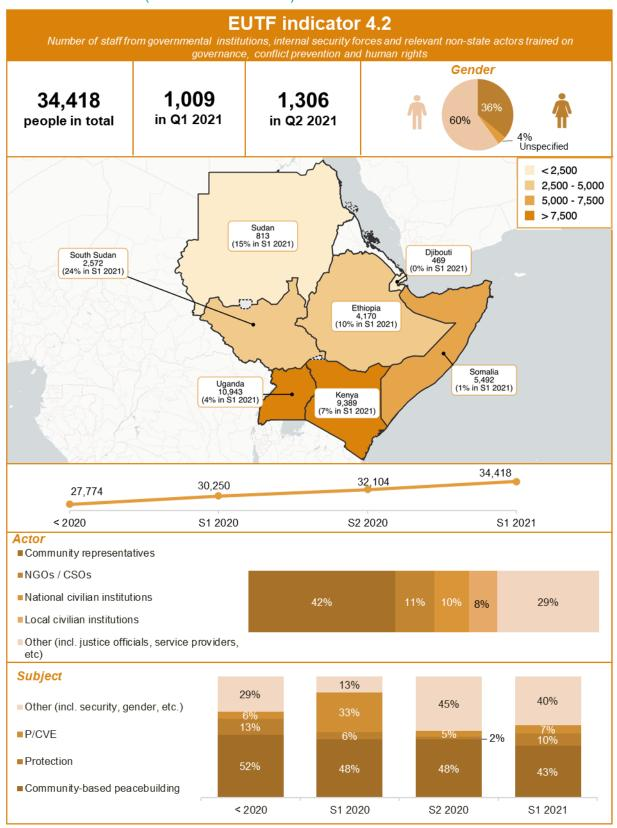


¹ The map in this visual excludes 53 reported infrastructures for which the country is unspecified.

1.6.27. Number of items of equipment provided to strengthen governance (EUTF indicator 4.1 bis)

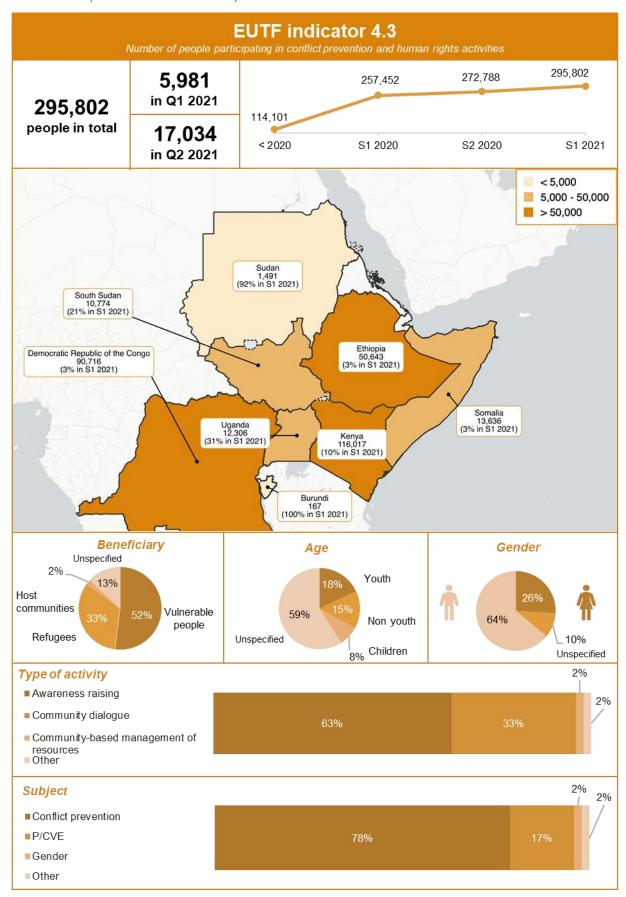


1.6.28. Number of staff from governmental institutions, internal security forces and relevant non-state actors trained on governance, conflict prevention and human rights (EUTF indicator 4.2)¹



¹ The map in this visual excludes 570 reported beneficiaries for which the country is unspecified.

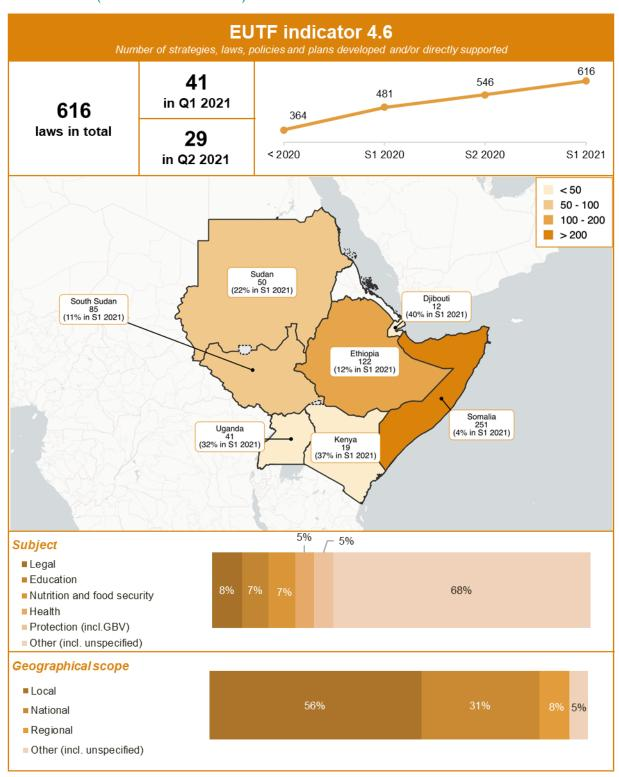
1.6.29. Number of People Participating in Conflict Prevention and Human rights activities (EUTF indicator 4.3)¹



¹ The map in this visual excludes 52 reported beneficiaries for which the country is unspecified.

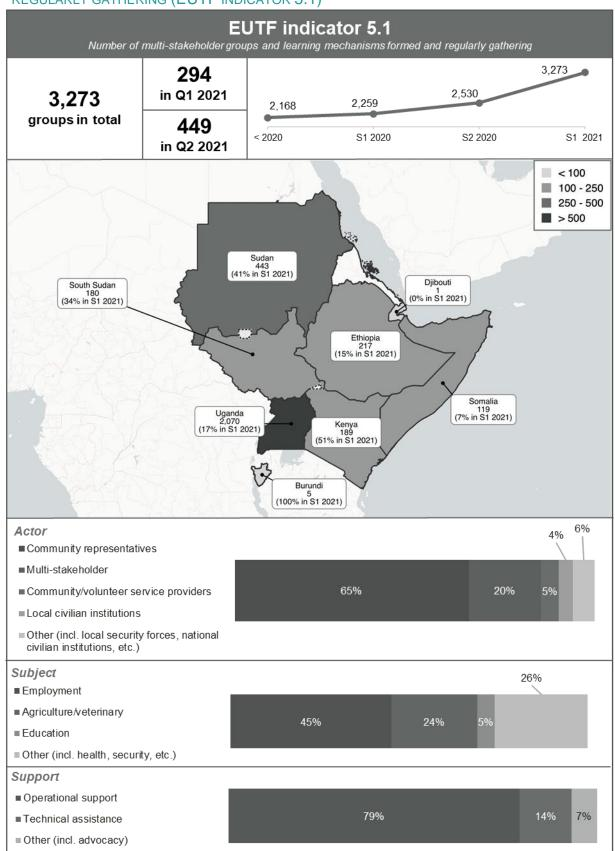
MLS HoA S1 2021 REPORT – ANNEXES

1.6.30. Number of strategies, laws, policies and plans developed and/or directly supported (EUTF indicator 4.6)¹



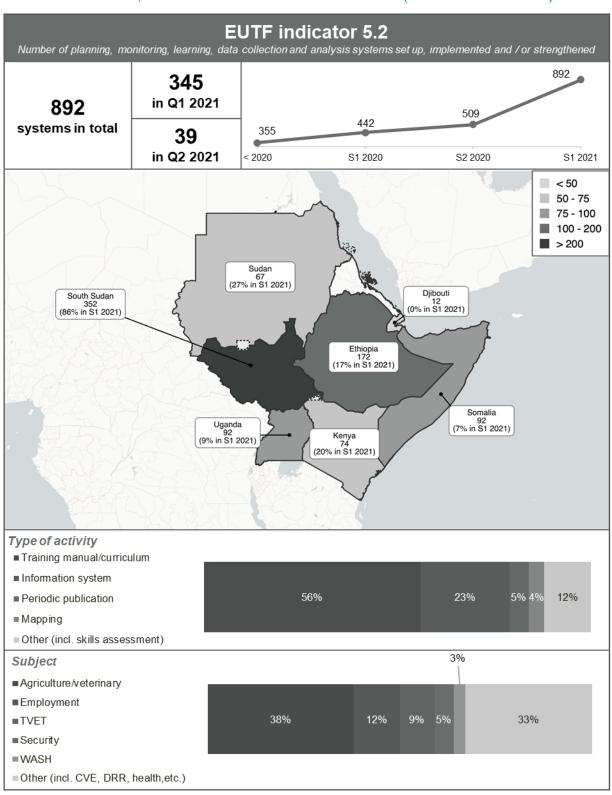
¹ The map in this visual excludes 36 reported beneficiaries for which the country is unspecified.

1.6.31. Number of multi-stakeholder groups and learning mechanisms formed and regularly gathering (EUTF indicator 5.1)¹



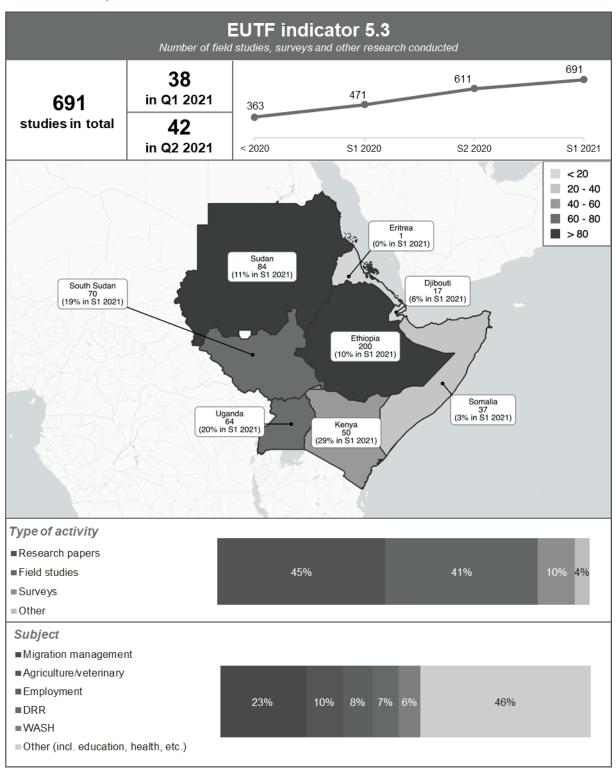
¹ The map in this visual excludes 50 reported groups and mechanisms for which the country is unspecified. MLS HoA S1 2021 REPORT – ANNEXES

1.6.32. Number of planning, monitoring, learning, data collection and analysis systems set up, implemented and/or strengthened (EUTF indicator 5.2)¹



¹ The map in this visual excludes 32 reported systems for which the country is unspecified.

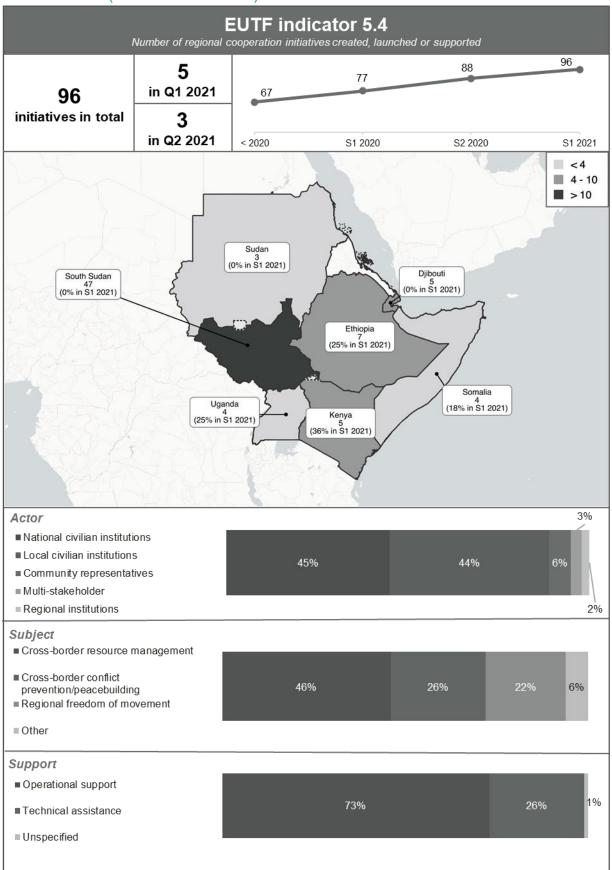
1.6.33. Number of field studies, surveys and other research conducted (EUTF indicator 5.3)¹



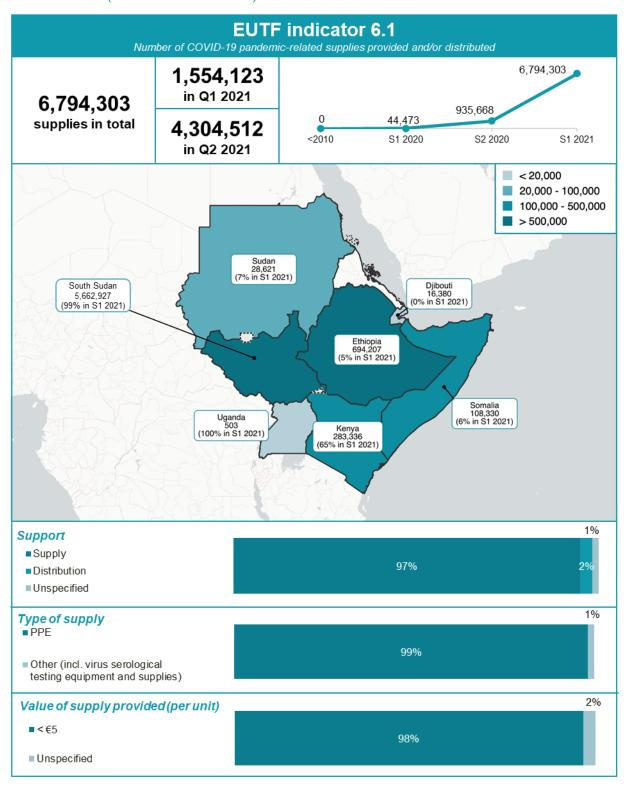
¹ The map in this visual excludes 172 reported studies for which the country is unspecified.

MLS HoA S1 2021 REPORT – ANNEXES

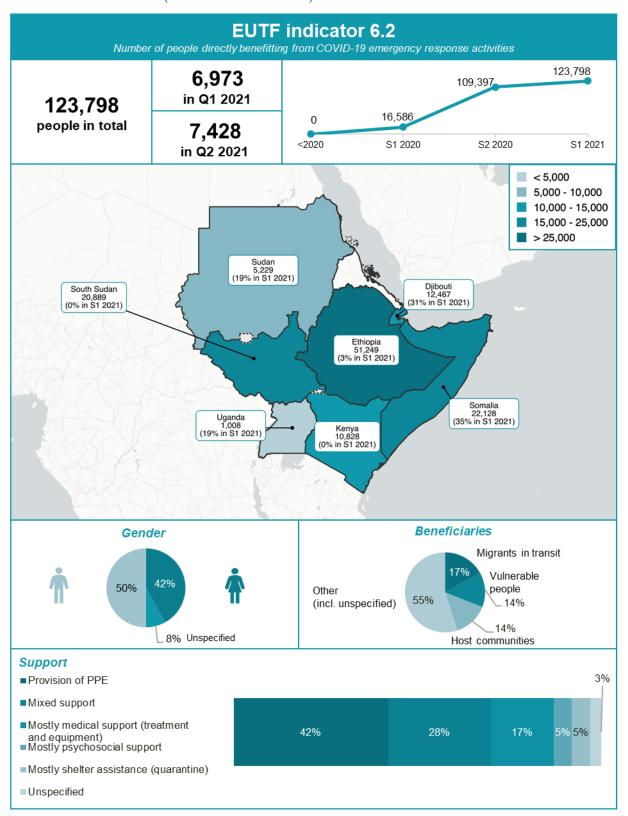
1.6.34. Number of regional cooperation initiatives created, launched or supported (EUTF indicator 5.4)¹



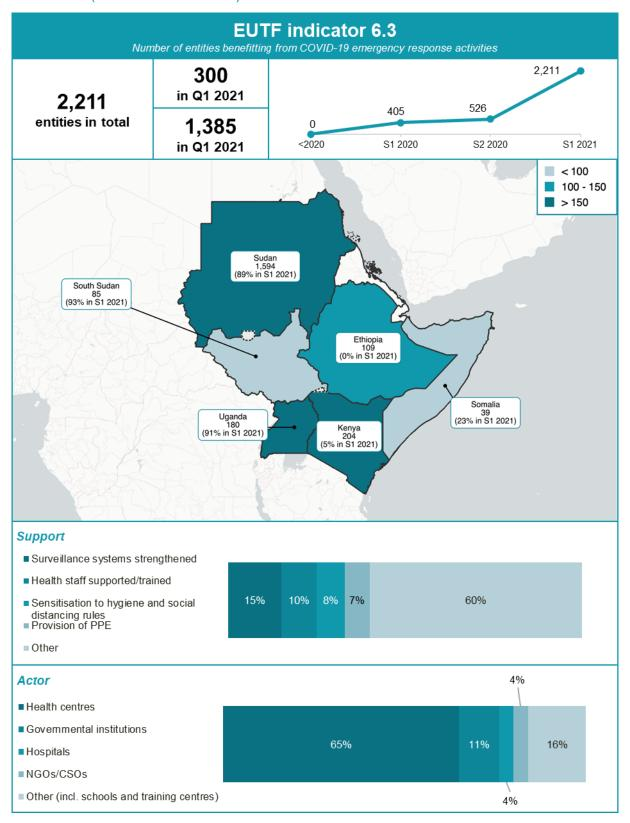
1.6.35. NUMBER OF COVID-19 PANDEMIC-RELATED SUPPLIES PROVIDED AND/OR DISTRIBUTED (EUTF INDICATOR 6.1)



1.6.36. NUMBER OF PEOPLE DIRECTLY BENEFITTING FROM COVID-19 EMERGENCY RESPONSE ACTIVITIES (EUTF INDICATOR 6.2)



1.6.37. Number of entities benefitting from COVID-19 emergency response activities (EUTF indicator 6.3)



1.7. ABBREVIATIONS

Abbreviation	Description
ACLED	Armed Conflict Location and Event Data Project
AfCTA	African Continental Free Trade Area
AfDB	African Development Bank Group
ARRA	Administration for Refugee & Returnee Affairs (Ethiopia)
ASAL	Arid and Semi-Arid Lands
AZ	AstraZeneca
В	Billion
BTVET	Business, Technical, Vocational Education and training
CAHW	Community Animal Health Workers
CCI	Cross-cutting indicators
CEWARN	Conflict Early Warning and Response Mechanism
COVAX	COVID-19 Vaccines Global Access
CRRF	Comprehensive Refugee Response Framework
CSO	Civil Society Organisation
DFID	UK Department for International Development (now FCDO)
DJ	Djibouti
DRC (the)	The Democratic Republic of the Congo
DTM	Displacement Tracking Matrix (IOM)
ER	Eritrea
ET	Ethiopia
ETM	Emergency Transit Mechanism
EUTF	European Union Emergency Trust Fund for Africa
EWS	Early Warning System
FAO	Food and Agriculture Organization
FGS	Federal Government of Somalia
GBV	Gender-based violence
GCC	
GDP	Gulf Cooperation Council Gross Domestic Product
GERD	
	Grand Ethiopian Renaissance Dam
GoE	Government of Ethiopia
HoA	Horn of Africa
HoAC	Horn of Africa Cooperation
ICC	International Criminal Court
IDP	Internally Displaced Person
IGA	Income-Generating Activities
IGAD	Intergovernmental Authority on Development
IMF	International Monetary Fund
INTPA	Directorate-General for International Partnerships
IOM	International Organization for Migration
IP	Implementing Partner
IPC	Integrated Food Security Phase Classification
KE	Kenya
KSA	Kingdom of Saudi Arabia
M	Million
M&E	Monitoring and Evaluation
MLS	Monitoring and Learning System
MSME	Micro, Small and Medium Enterprise
NGO	Non-governmental organisation
NHIF	National Health Insurance Fund
OLUM	Optimised Land Use Model
PFM	Public Financial Management
PM	Prime Minister
PoC	Person of Concern
PPE	Personal Protective Equipment
RSD	Refugee Status Determination
SD	Sudan
SFSP	Sudan Family Support Programme
SGBV	Sexual and Gender-Based Violence
SMART	Specific, Measurable, Attainable, Relevant, and Time-bound
SNNP	Southern Nations, Nationalities and Peoples
SO 1	Strategic Objective or Somalia
SO 1	Greater economic and employment opportunities
SO 2	Strengthening resilience of communities and in particular the most vulnerable including refugees and other

SO 3	Improving migration management
SO 4	Improved governance and conflict prevention and reduction of forced displacement land irregular migration
SOM	Smuggling of migrants
SPLM-N	Sudan People Liberation Movement-North
SS	South Sudan
SSOMA	South Sudan Opposition Movement Alliance
TIP	Trafficking in persons
TPLF	Tigrayan People's Liberation Front
TVET	Technical and Vocational Education and Training
UN	United Nations
UNAMID	United Nations African Union Mission in Darfur
UNECA	United Nations Economic Commission for Africa
UNHCR	United Nations High Commissioner for Refugees
UNICEF	United Nations Children's Fund
UNOCHA	UN Office for the Coordination of Humanitarian Affairs
UG	Uganda
VSLA	Village Savings and Loans Association
WASH	Water, Sanitation and Hygiene
WFP	World Food Programme
WHO	World Health Organisation