



Improved migration management in countries of origin, transit and destination

Strategic Objective 3 (SO3) output indicators as of June 2023



### SO3: Improved migration management in countries of origin, transit and destination

Key EUTF S03 output indicators as of June 2023



**198,826**Migrants, refugees or IDPs protected or assisted (EUTF 3.2)

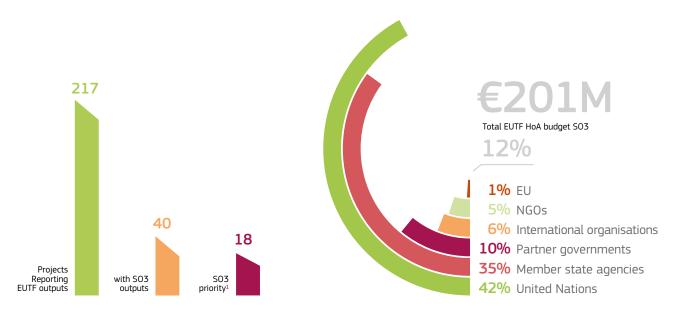


**62,828**Migrants benefitting from post-arrival assistance (EUTF 3.5)

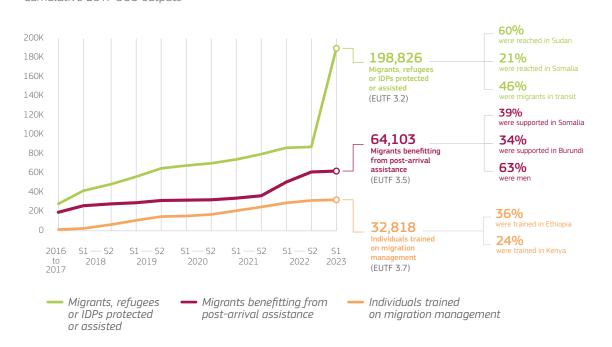


**32,344** Individuals trained on migration management (EUTF 3.7)

### EUTF SO3 portfolio in HoA



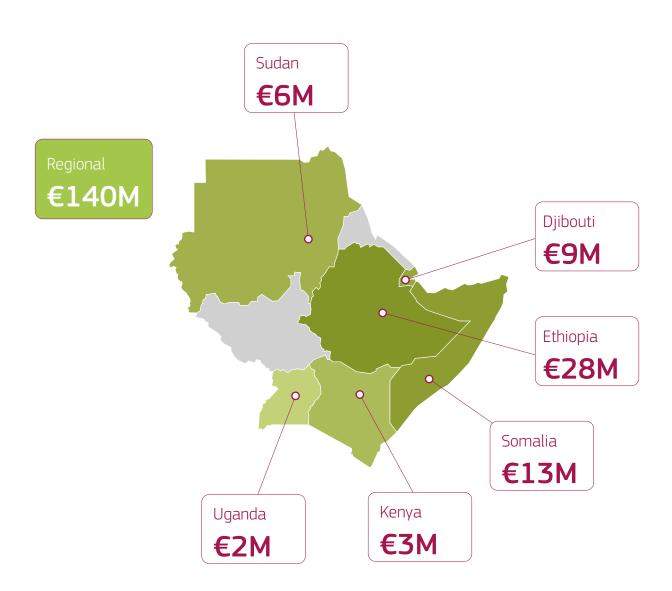
Key SO3 trends
Cumulative EUTF SO3 outputs





# **SO3**: Improved migration management in countries of origin, transit and destination SO3 funding by country







## **S03**: Improved migration management in countries of origin, transit and destination Implementation areas and key S03 outputs as of June 2023



### Northern State, Sudan

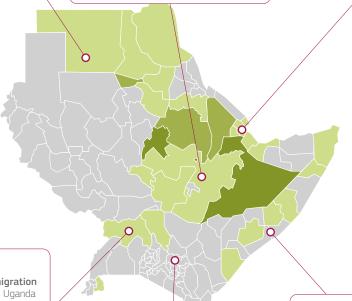
87,813 migrants and IDPs protected or assisted (EUTF 3.2) following a significant output delivered in S1 2023 (83,304 beneficiaries), as Northern State has become a primary destination for displaced persons and refugees seeking safety.

### Ethiopia

7,457 migrants benefitting from post-arrival assistance (EUTF 3.5) to support Ethiopians returning from countries of transit or destination abroad, including some of the more than 519,000 Ethiopians that have been forcibly returned from Saudi Arabia between May 2017 and December 2022.\*

#### Obock Region, Djibouti

13,343 migrants protected or assisted (EUTF 3.2) as Djibouti is a key country of transit for migrants moving towards the Gulf countries, with around 26,695 migratory movements observed in Obock Region in S1 2023 alone.vi



#### Uganda

**2,491** individuals trained on migration management (EUTF 3.7) across Uganda as the country strengthens its capacity to support inclusive development in secondary cities as part of its refugee response and in order to fulfil its CRRF and GRF commitments.<sup>ii,iii</sup>

#### Kenya

7,793 individuals trained on migration management (EUTF 3.7) across Kenya, 45% of whom on human trafficking and migrant smuggling to promote anti-trafficking efforts. In 2020, reports estimated that Kenya has between 35,000 and 40,000 victims of sex trafficking, of whom around 19,000 are children.iv

### Mogadishu, Banaadir Region, Somalia

**36,970** migrants in transit (EUTF 3.2) received immediate assistance following forced returns from Saudi Arabia. Between 2021 and 2022, more than 41,000 Somalis were forcibly returned from Saudi Arabia, mostly to Mogadishu. vii

Number of SO3 priority projects per region<sup>2</sup>

0 1 2 3



### SO3: Improved migration management in countries of origin, transit and destination

### Key SO3 outputs



Migrants, refugees or IDPs protected or assisted 3.2



Migrants benefitting from post-arrival assistance 3.5



Individuals trained on migration management 3.7



## Large early output, with 14% (28,224) of all migrants<sup>3</sup> protected reported in 2016-2017

**RE-INTEG IOM** (Somalia), which has reported 19% of all migrants protected, was one of two projects that reported against this indicator in 2016 and 2017.

## Sizeable outputs from S1 2018 (14,259) to S2 2019 (8,594), followed by a drop

Two key contributing projects, **REINTEG IOM** (Somalia) and **BMM** (regional), collectively assisted 53,759 migrants in transit and victims of trafficking before coming to an end in 2019.

## Significant increase in S1 2023 (103,436)

S1 2023 accounts for the largest semester output reported to date, with **PROTECT Danish Red Cross** (Sudan) reaching more than 99% of the semester output through assistance and protection services to migrants and IDPs fleeing the ongoing conflict via Northern and Red Sea States.



## Large early output, with 32% of all post-arrival assistance provided in 2016-2017

**RE-INTEG IOM** was the only project providing post-arrival assistance before 2018, It registered and profiled more than 24,000 Somali returnees up to S1 2018, before ending in early 2019.

### Increase in outputs from S1 2021 (1.523) to S1 2022 (14.967)

The CRRF DIRECT Protection and Assistance project and the EU-IOM JI (both regional) collectively account for 86% of post-arrival assistance delivered during this period.

## Large drop from S2 2022 (11,122) to S1 2023 (1,275)

The end of the **EU-IOM JI** (regional) in S2 2022 and the absence of reporting from the ongoing **CRRF DIRECT Protection and Assistance** project (regional) in S1 2023 led to a large drop in outputs, leaving **PROTECT DRC** (Sudan) as the only project contributing to this indicator



### Large outputs between S2 2018 (4,053) and S2 2019 (3,895)

Of the fourteen projects that trained relevant staff on migration management between 2016 and 2019, **BMM** (regional) trained 77% of the reported beneficiaries.

### Drop in 2020 (S1: 1,074 and S2: 1.633)

Following the first phase of the programme, **BMM II** began implementation at the end of 2019. Although it trained comparatively few individuals during its first year of implementation and the beginning of the COVID-19 pandemic, the programme picked up implementation in 2021.

# Increase from S1 2021 (3,520) to S1 2022 (5,002) before a large decline in S2 2022 (2,027) that continued in S1 2023 (474)

BMM II reported larger outputs in its second year of implementation and overall has trained 22% of all individuals reported to date, along with significant outputs reported by the EU-IOM JI and Disrupting Criminal Networks (both regional projects, accounting for 15% and 13% of the overall results, respectively). All three projects came to an end in S2 2022, and thus comparatively low outputs were reported in S1 2023.



## **SO3:** Improved migration management in countries of origin, transit and destination Abbreviations and acronyms

ВММ	Better Migration Management
CRRF	Comprehensive Refugee Response Framework
CRRF DIRECT	CRRF Displacement responses through regional cooperation and technical exchange
GRF	Global Refugee Forum
JI	Joint Initiative
IOM	International Office for Migration
PROTECT	Protection of Persons of Concern (PoC)
RE-INTEG	Enhancing Somalia's responsiveness to the management and reintegration of mixed migration flows
503	Improved migration management in countries of origin, transit and destination

### **Footnotes**

- 1. Projects with SO3 priority have a larger budget allocation to SO3 than to any other Strategic Objective, per the MLS portfolio analysis.
- 2. The colours on the map represent the number of SO3 priority projects in each region. However, the key outputs selected highlight notable results achieved by EUTF projects, and do not always correlate with the number of projects present in a given area.
- 3. For EUTF 3.2 only, the word 'migrants' is used as shorthand for 'migrants, refugees and IDPs' to conserve space.

### Sources

- i. ACAPS Thematic report, 'Sudan Northern State: pre-crisis and current situation', August 2023 at <a href="https://www.acaps.org/fileadmin/Data">https://www.acaps.org/fileadmin/Data</a> Product/
  Main media/20230829 ACAPS thematic report Sudan Northern State pre-crisis and current situation.pdf.
- ii. Migration Policy Institute, 'Migration and displacement in secondary cities insights from Côte d'Ivoire and Uganda', November 2023 at <a href="https://www.migrationpolicy.org/sites/default/files/publications/mpi-migration-secondary-cities-2023-final.pdf">https://www.migration-secondary-cities-2023-final.pdf</a>.
- iii. Cities Alliance, 'Uganda: Cities Alliance Joins Partnership on Refugees', at <a href="https://www.citiesalliance.org/newsroom/news/results/uganda-cities-alliance-joins-partnership-refugees">https://www.citiesalliance.org/newsroom/news/results/uganda-cities-alliance-joins-partnership-refugees</a>.
- iv. US Department of State, '2023 Trafficking in persons report: Kenya', 2023 at https://www.state.gov/reports/2023-trafficking-in-persons-report/kenya/.
- v. IOM, 'Return of Ethiopian migrants from the Kingdom of Saudi Arabia', January 2023 at <a href="https://eastandhornofafrica.iom.int/sites/g/files/tmzbdl701/files/documents/IOM\_RDH\_KSA\_Annual\_Overview\_2022.pdf">https://eastandhornofafrica.iom.int/sites/g/files/tmzbdl701/files/documents/IOM\_RDH\_KSA\_Annual\_Overview\_2022.pdf</a>.
- vi. Aggregation of figures reported in IOM DTM's 'Migration trends dashboard Djibouti' between January and June 2023. See for instance: <a href="https://reliefweb.int/report/djibouti/djibouti-migration-trends-dashboard-june-2023">https://reliefweb.int/report/djibouti/djibouti-migration-trends-dashboard-june-2023</a>.
- vii. IOM, '2022 migrant movements between the Horn of Africa and the Arabian Peninsula January December 2022', 10 February 2023 at <a href="https://example.com/ht





**Funding and non-responsibility disclaimer:**This material was produced with the financial support of the European Union through the European Emergency Trust Fund for Africa. Its contents are the sole responsibility of Altai Consulting and do not necessarily reflect the views of the European Union.

### Copyright notice: